

HAND TOOLS



WE GENERATE EXCITEMENT.

Since the foundation of the company in 1890 until today the goal has remained the same: the highest quality in products and services. Nevertheless, the circumstances, tasks and challenges have changed, of course. By focussing on our core areas of expertise, we have long set new standards for innovative clamping technology - driven by our own development, the greatest possible flexibility and passion for individual solutions.

All this is only possible with committed and contented employees. Respectful interaction with others, personal development and measures for the wellbeing of each individual are therefore values that matter to us.



Company Management: Wolfgang Balle, Johannes Maier (CEO), Jürgen Förster

OUR COMPANY HISTORY

- 1890 Company founded as a lock manufacturer by Andreas Maier.
- 1920 Product range extended to include spanners.
- 1928 Production line assembly of FELLBACH LOCKS.
- 1951 Introduces clamping elements and diversifies into workpiece and tool clamping technology.
- Toggle clamps extend the AMF product range, AMF catalogues are now printed in ten languages.
- 1975 Further specialisation into hydraulic clamping technology.
- 1982 Clamping and fixture systems round off AMF's clamping expertise.
- 1996 AMF team organisation in all sectors of the business, Quality management with certification to ISO 9001.
- 2001 AMF Service Guarantee for all products.
- 2004 Introduction of the ZPS zero-point clamping system.
- 2007 The magnetic clamping technology extends the AMF product range.
- 2009 Development and marketing of AMF Vacuum clamping technology.
- 2012 LOW-COST AUTOMATION gripping, clamping, marking and cleaning.
- 2014 AMF presents the most extensive product range of automation solution in zero-point clamping technology.
- 2017 Wireless sensoring systems extend the expertise into Industry 4.0 and blends seamlessly into the AMF product range.

PLEDGES THAT COUNT IN EVERYDAY LIFE

For this reason, we have a few principles that we follow by conviction and which always apply.

INDIVIDUAL DEVELOPMENT

Even if the product you need does not even exist yet, we will find the right solution with you: from special designs to new developments, everything is possible.

WARRANTY

If, despite our high quality standard, there is a complaint, this is dealt with quickly and unbureaucratically, even beyond the warranty period.

HIGHEST QUALITY STANDARDS

Careful manufacturing based on tradition since 1890, and naturally with a modern quality management system according to ISO 9001 for many years.

SHORT DELIVERY TIME

With over 5,000 articles in our warehouse, you can expect your order to be dispatched on the same day.

COMPETENT SERVICE FROM EXPERTS

Your local retail partner or the specialists in our team will find the right solution for every task.

MADE IN GERMANY

Our entire product range is developed and manufactured exclusively by our employees in Germany.





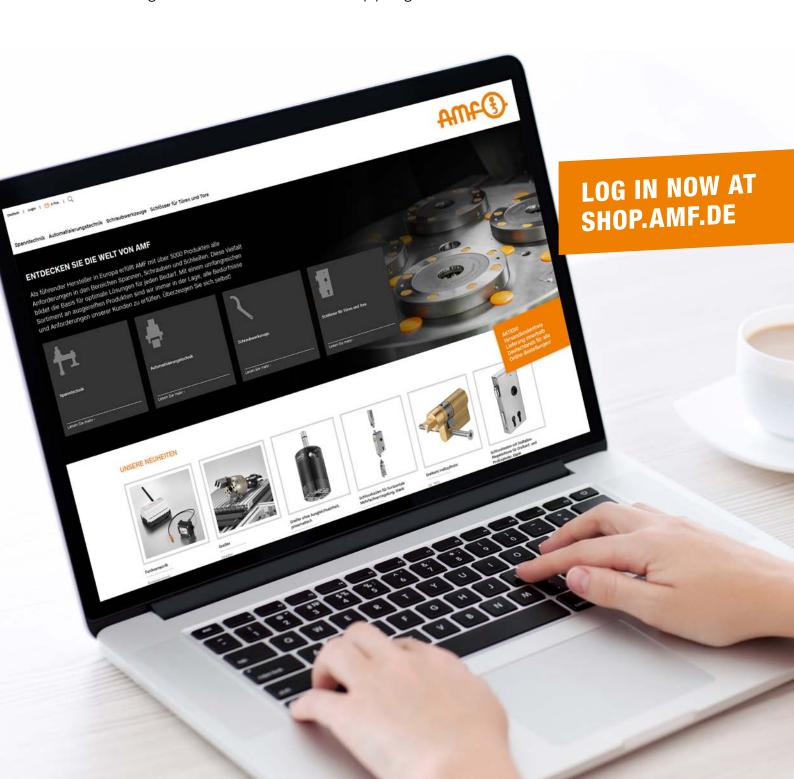






CONVENIENT ORDERING - IN OUR ONLINE SHOP

- + Over 6000 products can be ordered online
- + Order tracking online
- + Easy download of CAD data
- + Online inquiry of availability
- + Management of different shopping carts





YOU NEED AN ADVERTISING OR COMPANY IMPRINT? NO PROBLEM!

All conventional or T-handle screwdrivers in this catalogue can be printed with your individual advertising or company imprint in any desired colour, or in several colours, using the very economical tampon printing process.

If you need a quotation for larger quantities, please let us know how many you require and give details of your imprint (single or multicoloured).





SPECIAL TOOLS MADE TO YOUR SPECIFIC REQUIREMENTS!

We will manufacture special tools in an extraordinary variety of forms and sizes to the very highest quality.

MADE-TO-MEASURE.

One of our specialities is the manufacturer of special hand tools to the individual needs of the customer. Technical perfection is our standard!

THE CONSEQUENCES OF THIS QUALITY:

- · long working life
- · precise application of force, and thus
- $\cdot\$ the greatest possible safety for the user

The latest production methods in our own works. If you need it, we can make it! More starting on page 68!





1 > QUALITY FROM AMF

There are very good reasons why a discriminating user should choose the best quality screwdriving tools:

- > rigorous quality control ensures uniform standards
- > seen as a whole, more economical, because the unproductive time spent while tools are issued is reduced to the essential minimum
- > in sizes up to ca. 6 A/F, the torque that can be applied by hand may be higher than the test torque that is specified in the relevant standard, with the result that:

the wrench deforms, but only breaks under very unfavourable conditions, a modest, but valuable contribution is made to safety in the workplace;

> the true value of quality tools can only be seen in real, practical use

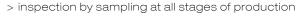


Highly alloyed chrome-vanadium steel

> tested steel sections in verifiably uniform quality from trusted suppliers ensure low wear for a long working-life.

3 > MANUFACTURE

- > end faces machined
- > end face up to 10 mm jaw opening chamfered process-sure



4 > EXECUTION Hardness to DIN standards > the values of minimum torque specified for tightening screws up to grade 12.9 are achieved or exceeded. 5 > SURFACE FINISH > blued (version C) > nickel-plated (version D)





AN ATTRACTIVE, PRACTICAL AND HANDY ADVERTISING MEDIUM!

In your contacts with customers, there will frequently be occasions when a token of appreciation is helpful.

The SCHRAUB-boy is a sure way of achieving customer awareness. It is not only attractive, practical and handy, but also of outstanding quality. The body can be supplied in other RAL colours.

All SCHRAUB-boys can be supplied, in quantities of 100 or more, printed with your company or advertising imprint (in one or more colours) applied by the tampon printing process, just as you require.

Give your business partners a SCHRAUB-boy Real quality as an advertising medium will bring you recognition and long-term success.







SCHRAUB-boy (metric)

No. 906F

Biketool Color

10-part multifunction tool in a practical pocket format, packed in a handy protective sleeve.

The professional tool, especially for your bicycle tour and much more, with ${\bf Torx\,T25.}$

Blades: CHROME VANADIUM hardened and **colour-anodised**. Housing: black aluminium with AMF logo.

Fits in every trouser pocket, backpack, bicycle bag...

Order	LxWxH	Weight
no.		[g]
44008	88 x 45 x 15	135

Design:

7 hexagon keys: SW 2 - 2.5 - 3 - 4 - 5 - 6 and 8 mm 2 screwdrivers: + PH2 / -1 x 5



with TORX T25

No. 910

SCHRAUB-boy (metric)

Blades: CHROM VANADIUM, hardened and **nickel-plated**. Body: powder-coated steel.



Order no.	Size	LxWxH	Weight [g]
44875	М6	95 x 28 x 25	180
44800	М8	95 x 28 x 25	180

Application:

refreshment is called for, there is even a bottle opener.

The SCHRAUB-boy is a super-practical mini-workshop in pocket-knife format. A really useful addition to professional and d-i-y toolkits. A single tool that fits in the palm of your hand and can perform up to 14 functions. Hexagon, TORX or Philips screw are no problem. And when

Dimensions:

Order no.	ISO 2936	DIN ISO 8764	sim. DIN5264	DIN 659	
44875	2, 2.5, 3, 4, 5 mm	1 + 2	0.5x3.5, 1x7 mm	7, 8, 10, 13 mm	
44800	1.5, 2, 2.5, 3, 4, 5, 6 mm	1	1x7 mm	7, 8, 10, 13 mm	

No. 906M

Biketool

16-piece multi-purpose tool in pocket format. A professional tool specially for the cyclist, for rapid repair after any breakdown. Tools: hardened and **blued**.

Case: two-component body.

Order	LxWxH	Weight
no.		[9]
45666	90 x 50 x 32	260

Design:

7 Hexagon keys:

2 - 2.5 - 3 - 4 - 5 - 6 and 8 mm A/F

2 Screwdrivers: + PH2 / -1 x 5

3 Socket spanners: 8 - 9 - 10 mm 3 Open-ended spanners: 8 -10 -15 mm

1 Spoke key: 14 G.








No. 909EG7, page 28









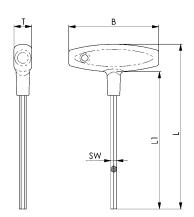


No. 906Q

Hexagon keys (metric) with T-grip

Blade: CHROME VANADIUM, hardened and **nickel-plated**. Handle: homogeneous, impact-resistant plastic (cadmium-free), red.





	Order	SW	SW	L1	В	L	Т	Weight
	no.	[mm]	[inch]					[g]
	42242	2	5/64	100	80	125	16	18
	42259	2,5		100	80	125	16	24
N!	568025	2,5	•	200	80	225	16	28
	44958	3	1	100	80	125	16	24
	44966	3	-	150	80	175	16	30
	44974	3	-	200	80	225	16	40
N!	568026	3	-	350 **	100	381	20	110
	44982	4	5/32	100	80	125	16	31
	44990	4	5/32	150	80	175	16	36
	45005	4	5/32	200	80	225	16	41
N!	568027	4	5/32	300	80	325	16	48
N!	568028	4	5/32	350 **	100	381	20	110
	45013	5	-	100	100	131	20	51
	42218	5	•	150	100	181	20	60
	45021	5	1	200	100	231	20	68
N!	568029	5	1	350	100	381	20	98
N!	568030	5	-	450 **	100	488	20	235
	45039	6	-	100	100	131	20	58
	45047	6	-	150	100	181	20	77
	45054	6	1	200	100	231	20	84
N!	568031	6	1	350	100	381	20	130
	45062	8	5/16	100	100	131	20	85
	45070	8	5/16	150	100	181	20	105
	42234	8	5/16	200	100	231	20	125
N!	568032	8	5/16	350	100	381	20	198
	45096	10		200	120	238	20	223
N!	568033	10	-	350	100	388	20	345

Advantage:

Hexagon keys with ergonomic T-grip with:

- shape of grip optimised for comfortable use
- permits sensitive tightening with full torque hole for hanging uo, for a tidy workplace.
- On request:

Advertising or company imprint?

These conventional or T-handle screwdrivers are specially suitable for printing with your individual advertising or company imprint using the economical tampon printing process.

Recommendations







, No. 906Q-WM7L, page 13

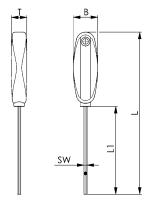
No. 906

Hexagon keys (metric) with screwdriver handle

Blade: CHROME VANADIUM, hardened and **nickel-plated**. Handle: homogeneous, impact-resistant plastic (cadmium-free), red.



Order	sw	L1	В	L	Т	Weight
no.	[mm]					[g]
42200	1,5	90	25	166	16	18
42168	2,0	90	25	166	16	21
42184	2,5	90	25	166	16	24
42192	3,0	90	25	166	16	26







No. 906-WM7

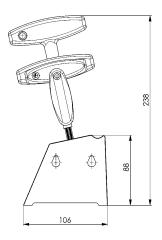
Workshop stand (metric)

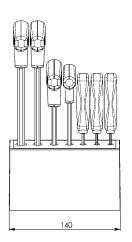
with no. 906 screwdriver-handle keys, and no. 906Q T-grip keys (metric), 7-piece set.

Blades: CHROME-VANADIUM, hardened and nickel-plated. Grips: impact-resistant plastic (cadmium-free), red. Stand: single-grade, impact-resistant plastic with clips for connecting further workshop stands.

Order	Contents: A/F x blade length L1	Weight
no.		[9]
42283	906-2x90, 2,5x90, 3x90; 906Q-4x150, 5x150, 6x200, 8x200	1030







Recommendations





No. 911LG-H100F, No. 911L-BM8D, page 24

page 18

No. 906-WM9

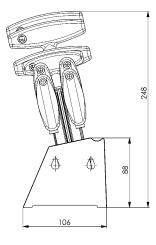
Workshop stand (metric)

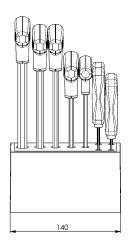
with no. 906 screwdriver-handle keys and no. 906Q T-grip keys (metric), 9-piece set.

Blades: CHROME-VANADIUM, hardened and **nickel-plated**. Grips: impact-resistant plastic (cadmium-free), red. Stand: single-grade, impact-resistant plastic with clips for connecting further workshop stands.

Order	Contents: A/F x blade length L1	Weight
no.		[g]
42291	906-1,5x, 2x, 2,5x, 3x90; 906Q-4x, 5x150, 6x, 8x, 10x200	860







Recommendations





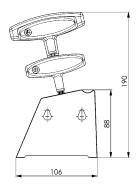
No. 906Q-WM7

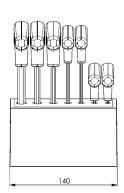
Workshop stand (metric)

with T-grip hexagon keys no.906Q, metric, 7-piece set. Blades: CHROME VANADIUM, hardened and **nickel-plated**. Grip: impact-resistant plastic (cadmium-free), red. Stand: single-grade, impact-resistant **plastic** with clips for connecting further workshop stands.

Order	Contents: A/F x blade length L1	Weight
no.		[g]
42606	2x100, 2,5x100, 3x150, 4x150, 5x150, 6x150, 8x150	575







Recommendations



No. 906Q-WM7L

Workshop stand

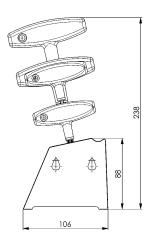
with T-grip key no. 906Q (mm), 7-piece set.
Blades: CHROME VANADIUM, hardened and **nickel-plated**.
Handle: homogeneous, impact-resistant plastic (cadmium-free), red

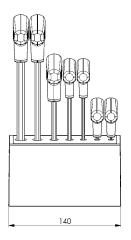
Stand: homogeneous, impact-resistant **plastic**, with connection clip for attaching additional workshop stands.

Order no.	Contents: A/F x blade length L1	Weight
		[g]
568034	2x100, 2.5x100, 3x150, 4x150, 5x150, 6x200, 8x200	610









Recommendations









APPLICATION OF OUR HEXAGON KEYS TO ISO 2936, DIN 6911 AND BALLENDED KEYS.

The table shows the across-flats sizes of keys for thread sizes (M) and types of screw.

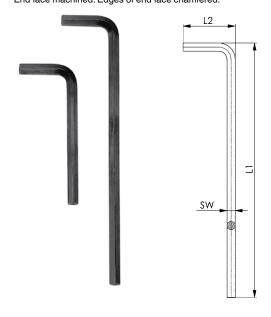
ſ	sw	T	A STATE OF P	Hard-		0			
	SW	lest	torque	ness		500	ket screw	standards	
	mm	Hexagon Nm	Ball-ended Nm	HRC	ISO 4762 [DIN 912]	DIN 6912	DIN 7984	ISO 10642 [DIN 7991]	ISO 4026-4029 [DIN 913-916]
	0,7	0,08	-		-	-	-	=	M1,4 M1,6 (M1,8)
	0,9 1,3	0,18 0,53	 		- (M1,4)	= =	= -	- -	M2 M2,5
	1,5 2,0 2,5	0,82 1,90 3,80	0,40 0,98 1,60	52-55	M1,6 M2 M2,5 M3	- - -	- M3 M4	- M3 M4	M3 M4 M5
	3 4 5	6,60 16 30	2,90 6,40 12		M4 M5 M6	M4 M5 M6	M5 M6 M8	M5 M6 M8	M6 M8 M10
	6 7 8	52 80 120	21 - 50		M8 - M10	M8 - M10	- M10 M12	M10 - M12	M12 (M14) - M16
	10 12 14	220 370 590	92 250 -	48-52	M12 M14 M16 M18	M12 M14 M16 M18	M14 M16 M18 M20 M22	M14 M16 (M18) M20 (M22 M24)	(M18) M20 (M22) M24
	17 19 22 24	980 1360 2110 2750	- - -	45 - 50	M20 (M22) M24 (M27) M30 M33	M20 M22 M24 M27 M30 M33	M24 - - -	- - -	- - -
	27 32 36	3910 4000 4000	- - -		M36 M42 M48	M36 - -	- - -	- - -	- - -

() not ISO standard thread

ISO 2936C

Hexagon keys (metric)

CHROM VANADIUM, hardened and **blued**. End face machined. Edges of end face chamfered.



Order	SW	L1 x L2	Weight
no.	[mm]	[mm]	[9]
42572	0,7	33 x 7	0,14
42580	0,9	33 x 11	0,2
43067	1,3	41 x 13	0,7
42358	1,5	46,5 x 15,5	0,9
42366	2,0	52,0 x 18,0	1,8
42374	2,5	58,5 x 20,5	3,0
42382	3	66 x 23	5,0
42390	4	74 x 29	10
42408	5	85 x 33	18
42416	6	96 x 38	30
42424	7	102 x 41	43
42432	8	108 x 44	59
42440	9	114 x 47	79
42457	10	122 x 50	103
42465	11	129 x 53	131
42473	12	137 x 57	160
42481	14	154 x 70	260
42499	17	177 x 80	430
42507	19	199 x 89	617
42515	22	222 x 102	920
42523	24	248 x 114	1238
42531	27	277 x 127	1740
42549	30	315 x 142	2410
42556	32	347 x 157	3080
42564	36	391 x 176	4370

The 1.3 A/F key is in fact 1.27 mm, which is precisely 0.05".

ISO 2936LC

Hexagon keys (mm), extra long version

CHROM VANADIUM, hardened and **blued**. End face machined. Edges of end face chamfered.

Order	SW	L1 x L2	Weight
no.	[mm]	[mm]	[9]
43703	1,5	91,5 x 15,5	1,5
43711	2,0	102,0 x 18,0	3,0
43729	2,5	114,5 x 20,5	5,5
43737	3	129 x 23	9,0
43745	4	144 x 29	18
43752	5	165 x 33	32
43760	6	186 x 38	52
43786	8	208 x 44	100
43794	10	234 x 50	177
43802	12	262 x 57	287
43810	14	294 x 70	440

On request:

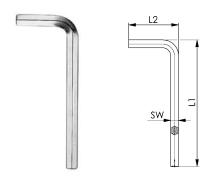
Other lengths and executions on request.



ISO 2936D

Hexagon keys (metric)

CHROM VANADIUM, hardened and **nickel-plated**. End face machined. Edges of end face chamfered.



Order	SW	SW	L1 x L2	Weight
no.	[mm]	[inch]	[mm]	[g]
43299	1,3	0,05	41 x 13	0,7
42630	1,5	-	46,5 x 15,5	0,9
42648	2,0	5/64*	52,0 x 18,0	1,8
42655	2,5	-	58,5 x 20,5	3,0
42663	3,0	-	66 x 23	5,0
42671	4,0	5/32*	74 x 29	10
42689	5,0	-	85 x 33	18
42697	6,0	-	96 x 38	30
42705	7,0	9/32*	102 x 41	43
42713	8,0	5/16*	108 x 44	59
42721	9,0	-	114 x 47	79
42739	10,0	-	122 x 50	103
42747	11,0	7/16*	129 x 53	131
42754	12,0	-	137 x 57	160
42762	14,0	-	154 x 70	260
42770	17,0	-	177 x 80	430
42788	19,0	3/4*	199 x 89	617
42796	22,0	7/8*	222 x 102	920

The 1.3 A/F key is in fact 1.27 mm, which is precisely 0.05".

Keys marked * correspond to the metric size. Above 5/32" A/F they are marked with both sizes.

On request:

Other lengths and executions on request.

Recommendations



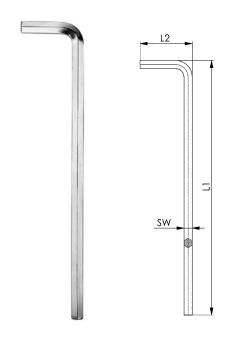


DIN 6911D, page 21

ISO 2936LD

Hexagon keys (mm), extra long version

CHROM VANADIUM, hardened and **nickel-plated**. End face machined. Edges of end face chamfered.



Order	SW	SW	L1 x L2	Weight
no.	[mm]	[inch]	[mm]	[g]
42614	1,5	-	91,5 x 15,5	1,5
42895	2,0	5/64*	102,0 x 18,0	3,0
42903	2,5	-	114,5 x 20,5	5,5
42911	3,0	-	129 x 23	9,0
42937	4,0	5/32*	144 x 29	18
42945	5,0	-	165 x 33	32
42952	6,0	-	186 x 38	52
43596	7,0	9/32*	197 x 41	74
42960	8,0	5/16*	208 x 44	100
42978	10,0	-	234 x 50	177
42986	12,0	-	262 x 57	287
42994	14,0	-	294 x 70	440
43000	17,0	-	337 x 80	750
43018	19,0	3/4*	379 x 89	1100

Keys marked * correspond to the metric size. Above 5/32" A/F they are marked with both sizes.

On request:

Other lengths and executions on request.



page 20

Subject to technical alterations.

page 22



No. 911-WM9

Workshop stand (metric)

with metric hexagon keys ISO 2936, 9-piece set.
Key: CHROM VANADIUM, hardened and nickel-plated.
End face machined. Edges of end face chamfered.
Stand: single-grade, impact-resistant plastic with clips for connecting further workshop stands.

Order	Contents: A/F	Weight
no.		[g]
44065	2.5, 3, 4, 5, 6, 8, 10, 12, 14 mm	840



Recommendations



No. 911-HM9D, page 20



No. 911TM, page 18

No. 911L-WM9

Workshop stand (metric)

with metric hexagon keys ISO 2936L, **extra long** (mm), 9-piece set.

Key: CHROME VANADIUM, hardened and **nickel-plated**. End face machined. Edges of end face chamfered. Stands: single-grade, impact-resistant **plastic**, with clips for connecting further workshop stands.

Order	Contents: A/F	Weight
no.		[g]
44099	2.5, 3, 4, 5, 6, 8, 10, 12, 14 mm	1310





No. 911LG-WM9, page 27



No. 911L-HM9D, page 20



No. 911LG-HM9F, page 23



No. 911BM7D

Key box (metric)

with metric hexagon keys ISO 2936, 7-piece set.
Keys: CHROME VANADIUM, hardened and **nickel-plated**.
End face machined. Edges of end face chamfered.
Box: impact-resistant **plastic** with self-service rack slot.

Order	Contents: A/F	LxWxH	Weight
no.			[g]
44826	2, 2.5, 3, 4, 5, 6, 8 mm	133 x 72 x 14	175







No. 6911 BM7, page 21



No. 911G-BM10, page 30

No. 911BM10D

Key box (metric)

with metric hexagon keys ISO 2936, 8-piece set.
Keys: CHROME VANADIUM, hardened and **nickel-plated**.
End face machined. Edges of end face chamfered.
Box: from impact-resistant **plastic** with self-service rack slot.

Order	Contents: A/F	LxWxH	Weight
no.			[9]
46037	2, 2.5, 3, 4, 5, 6, 8, 10 mm	177 x 88 x 17	320



Recommendations



No. 911-HM9D, page 20



No. 911BZ7, page 34



No. 911L-BM8D

Key box (metric)

with metric hexagon keys ISO 2936L, extra long (mm),


8-piece set.

Key: CHROME VANADIUM, hardened and **nickel-plated**.

End face machined. Edges of end face chamfered.

Ena lace machinea. Eages of c	ma lace chambrea.
Box: impact-resistant plastic, r	red, with self-service rack slot.

Order Contents: A/F		LxWxH	Weight
no.			[g]
46003	2, 2.5, 3, 4, 5, 6, 8, 10 mm	265 x 88 x 17	535



Recommendations



page 20



No. 911TM

Key wallet (metric)

with metric hexagon keys ISO 2936, 6, 8 and 10-piece set. Keys: CHROME VANADIUM, hardened and nickel-plated. End faces machined. Edges of end face chamfered. Plastic wallet with slot for self-service rack and reusable closure.

Order	Size	Contents: A/F	Weight
110.			[g]
43851	6	2, 2.5, 3, 4, 5, 6 mm	75
43869	8	2, 2.5, 3, 4, 5, 6, 8, 10 mm	235
43877	10	2, 2.5, 3, 4, 5, 6, 8, 10,12,14 mm	660





No. 911BM10D, page 17



No. 911-HM9D, page 20



No. 911-HM9C

Key holder (metric)

With hexagon screwdriver ISO 2936 (mm), 9-piece set. Key: CHROME VANADIUM, hardened and **tempered in black** oxide finish.

End faces machined. End faces chamfered. Holder: with self-service mounting bracket.

Order	Contents: A/F	Weight
no.		[g]
89425	1.5, 2, 2.5, 3, 4, 5, 6, 8, 10 mm	245



Dimensions:

Order	sw	L1 x L2
no.	[mm]	[mm]
89425	1,5	46,5 x 15,5
	2,0	52,0 x 18,0
	2,5	58,5 x 20,5
	3,0	66,0 x 23,0
	4,0	74,0 x 29,0
	5,0	85,0 x 33,0
	6,0	96,0 x 38,0
	8,0	108,0 x 44,0
	10,0	122,0 x 50,0

Recommendations





No. 918-HT8C, page 40

No. 911L-HM9C

Key holder (metric)

With hexagon screwdriver ISO 2936L, $\mbox{\bf extra~long}$ (mm), 9-piece set.

Key: CHROME VANADIUM, hardened and tempered in black oxide finish.

End faces machined. End faces chamfered. Holder: with self-service mounting bracket.

Order	Contents: A/F	Weight
no.		[g]
89433	1.5, 2, 2.5, 3, 4, 5, 6, 8, 10 mm	415



Dimensions:

Order	sw	L1 x L2
no.	[mm]	[mm]
89433	1,5	91,5 x 15,5
	2,0	102,0 x 18,0
	2,5	114,5 x 20,5
	3,0	129,0 x 23,0
	4,0	144,0 x 29,0
	5,0	165,0 x 33,0
	6,0	186,0 x 38,0
	8,0	208,0 x 44,0
	10,0	234,0 x 50,0





No. 911L-HZ 9D, page 32



No. 911-HM9D

Key holder (metric)

with metric hexagon keys ISO 2936, 9-piece set. Keys: CHROME VANADIUM, hardened and nickel-plated. End face machined. Edges of end face chamfered. Holder: with slot for self-service rack.

Order	Contents: A/F	Weight
no.		[g]
46789	1.5, 2, 2.5, 3, 4, 5, 6, 8, 10 mm	245







page 17

No. 911L-HM9D

Key holder (metric)

with metric hexagon keys ISO 2936L, extra long (mm),

9-piece set.
Key: CHROME VANADIUM, hardened and nickel-plated. End face machined. Edges of end face chamfered. Holder: with self-service rack slot.



Order	Contents: A/F	Weight
no.		[g]
46797	1.5, 2, 2.5, 3, 4, 5, 6, 8, 10 mm	415



No. 911LG-HM9D, page 26



No. 911L-BM8D, page 18





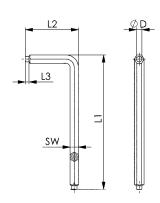
DIN 6911D

Hexagon key (metric) with pilot

for screws with hexagon socket DIN 6912. CHROME VANADIUM, hardened and **nickel-plated**.

Order	SW	L1 x L2	D	L3	Weight
no.	[mm]	[mm]	[mm]	[mm]	[g]
45377	3	66 x 23	1,9	1,2	5
45385	4	74 x 29	2,4	1,3	10
45393	5	85 x 33	2,9	1,6	18
45401	6	96 x 38	3,9	2,6	30
45419	8	108 x 44	4,9	2,8	59
45427	10	122 x 50	5,9	3,2	103
45435	12	137 x 57	6,9	3,5	160
45443	14	154 x 70	7,9	3,6	260
45450	17	177 x 80	9,9	4,5	430





Recommendations

ISO 2936D, page 15

٦

No. 908, page 35

No. 6911 BM7

Key box (metric)

with metric hexagon keys DIN 6911 with pilot for DIN 6912 screws, 7-piece set.

Key: CHROM VANADIUM, hardened and **nickel-plated**. Box: impact-resistant plastic.

Order	Contents: A/F	LxWxH	Weight
no.			[g]
44867	ISO 2936-2, 2.5; DIN 6911-3, 4, 5, 6, 8 mm	133 x 72 x 14	175





No. 911BM7D, page 17



No. 911G-BM10, page 30



No. 911BZ7, page 34





APPLICATIONS

At angles up to 25°

- > speeds up work in hard-to-reach locations,
- > easy but still precise entry of key into socket.

MATERIAL

Highly alloyed chrome-vanadium steel

- > ensures a long working-life, good torque-resistance, andoptimum hardness
- > see table on page 14 for test torques

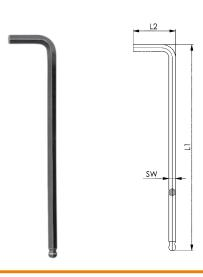
EXECUTION AND SURFACE FINISH

hardened, steel-grey (version C) hardened and nickel-plated (version D)

No. 911LG-C

Ball-ended hexagon key (mm), extra long version

CHROM VANADIUM, hardened, steel-grey.



Order	SW	L1 x L2	Weight
no.	[mm]	[mm]	[g]
46086	1,5	91,5 x 15,5	2
45898	2,0	102,0 x 18,0	3
45823	2,5	114,5 x 20,5	6
45831	3	129 x 23	9
45849	4	144 x 29	19
45856	5	165 x 33	34
45864	6	186 x 38	54
45872	8	208 x 44	110
45880	10	234 x 50	190
46060	12	262 x 57	295

Recommendations







No. 911L-HZ 9D, page 32

No. 911LG-D

Ball-ended hexagon key (mm), extra long version

CHROM VANADIUM, hardened and nickel-plated.



-	L2	-	
E			
	SW_		5
			¥

Order	SW	L1 x L2	Weight
no.	[mm]	[mm]	[g]
47209	1,5	91,5 x 15,5	2
47217	2,0	102,0 x 18,0	3
47225	2,5	114,5 x 20,5	6
47233	3	129 x 23	9
47241	4	144 x 29	19
47258	5	165 x 33	34
47266	6	186 x 38	54
47274	8	208 x 44	110
47282	10	234 x 50	190
47290	12	262 x 57	295

Recommendations







No. 911LG-WM9, page 27



No. 911LG-HM9F

COLOR ball-ended hexagon key key holder

9-piece. Key: ball-ended hexagon key **extra long** (mm), CHROME VANADIUM, hardened and **nickel-plated** and colour-coded.

Order	Contents: A/F	Weight
no.		[g]
47001	1.5, 2, 2.5, 3, 4, 5, 6, 8, 10 mm	410

Advantage:

- find it fast
- powder-coated **colour-coding** by key width
- no more danger of mix-up.






No. 911LG-H100F, page 24



No. 911LG-H100, page 24



No. 911LG-HM9D, page 26





No. 911LG-H100F

COLOR ball-ended hexagon key 100° - key holder

9-piece

Key: ball-ended hexagon key **extra long** (mm), **100° bend angle**, CHROME VANADIUM, hardened, **chromium-plated** and **colour-coded**.



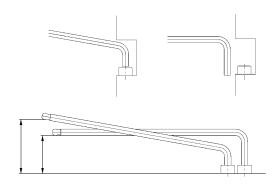
Order	Contents: A/F	Weight
no.		[g]
47100	1.5, 2, 2.5, 3, 4, 5, 6, 8, 10 mm	390

Advantage:

- find it fast
- powder-coated **colour-coding** by key width
- no more danger of mix-up.
- convenient 100° bend
- better screw access through reduced length of the short shank
- secure working even in narrow spaces.

Dimensions:

Order	SW	L1 x L2
no.	[mm]	[mm]
	1,5	92 x 8
	2,0	102 x 8
	2,5	114 x 10
	3	127 x 13
47100	4	144 x 14
	5	165 x 18
	6	186 x 22
	8	208 x 28
	10	234 x 32



Recommendations



No. 918-HT8F, page 39

No. 911LG-H100

Ball-ended hexagon key 100° - key holder


9-piece.

Key: ball-ended hexagon key extra long (mm), 100° bend angle, CHROME VANADIUM, hardened and chromium-plated.

Order	Contents: A/F	Weight
no.		[g]
47175	1.5, 2, 2.5, 3, 4, 5, 6, 8, 10 mm	380

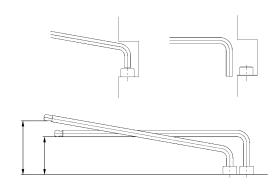
Advantage:

- Convenient 100° bend
- better screw access through reduced length of the short shank
- secure working even in narrow spaces.



Dimensions:

Order	sw	L1 x L2
no.	[mm]	[mm]
	1,5	92 x 8
	2,0	102 x 8
	2,5	114 x 10
	3	127 x 13
47175	4	144 x 14
	5	165 x 18
	6	186 x 22
	8	208 x 28
	10	234 x 32



Recommendations





No. 911L-TB9D

Ball-ended hexagon screwdriver TURBALL - key holder

With flat ball end and magnetic insert at the long end (from WAF 3 mm)

9-part in the flip key holder

Key: Ball-ended hexagon screwdriver, **extra-long** (mm) with flat ball end and magnetic insert at the long end (from WAF 3 mm)

CHROME-VANADIUM, hardened and chromium-plated.

Order	Contents: A/F	Weight
no.		[g]
555046	1.5, 2, 2.5, 3, 4, 5, 6, 8, 10 mm	425

Advantage:

- reliably secures inserted screws with hexagon socket
- the ideal tool whenever screws are to be inserted in deep-seated, horizontal, ascending or descending bores
- achieves the maximum permitted torque thanks to the flat 25° ball end
- the practical folding bracket allows easy removal of the key



Dimensions:

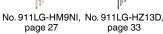
Order	sw	L1 x L2
no.	[mm]	[mm]
	1,5	91,5 x 15,5
	2,0	102,0 x 18,0
	2,5	114,5 x 20,5
	3,0	129,0 x 23,0
555046	4,0	144,0 x 29,0
	5,0	165,0 x 33,0
	6,0	186,0 x 38,0
	8,0	208,0 x 44,0
	10,0	234,0 x 50,0





Recommendations





No. 911LG-HK9D

Ball-ended hexagon screwdriver with holding ball - key holder

With holding ball on the long end (from 3 mm width), 9-part. Key: ball-ended hexagon screwdriver **extra long** (mm) with ballend and holding ball on the long end (from SW 3 mm) CHROME VANADIUM, hardened and **chromium-plated.**



Order	Contents: A/F	Weight
no.		[g]
565654	1.5, 2, 2.5, 3, 4, 5, 6, 8, 10 mm	415

Advantage:

- The spring-loaded holding ball reliably and firmly holds hexagon socket screws placed on it
- The ideal tool when screws should be screwed into holes that are deep, horizontal, or facing upward or downward

Dimensions:

Order	sw	L1 x L2
no.	[mm]	[mm]
	1,5	91,5 x 15,5
	2,0	102,0 x 18,0
	2,5	114,5 x 20,5
	3,0	129,0 x 23,0
565654	4,0	144,0 x 29,0
	5,0	165,0 x 33,0
	6,0	186,0 x 38,0
	8,0	208,0 x 44,0
	10,0	234,0 x 50,0





No. 911LG-HM9C

Ball-ended hexagon key -Key holder (metric)

9-piece. Key: ball-ended hexagon key no. 911LG extra long (mm), CHROME VANADIUM, hardened, steel-grey. Holder: with self-service rack slot.

Order	Contents: A/F	Weight
no.		[g]
46524	1.5, 2, 2.5, 3, 4, 5, 6, 8, 10 mm	440



Recommendations



No. 911LG-BM8C, page 28



No. 911LG-HM9D

Ball-ended hexagon key -Key holder (metric)

Key: ball-ended hexagon hey no. 911LG extra long (mm), CHROME VANADIUM, hardened and nickel-plated.

Holder: with self-service rack slot

Order	Contents: A/F	Weight
no.		[9]
46805	1.5, 2, 2.5, 3, 4, 5, 6, 8, 10 mm	440



Recommendations



No. 911LG-HM9F, page 23



No. 911LG-HZ13D, page 33



No. 911LG-HM9NI

Ball-ended hexagon key key holder, stainless steel

9-piece set in flip key holder Key: ball-ended hexagon key **extra long** (mm) stainless steel





Order	Contents: A/F	Weight
no.		[g]
49700	1.5, 2, 2.5, 3, 4, 5, 6, 8, 10 mm	420

Advantage:

- The practical flip holder allows easy removal of keys
- Durable stainless steel version

Dimensions:

Order	sw	L1 x L2
no.	[mm]	[mm]
	1.5	91,5 x 15,5
	2,0	102,0 x 18,0
	2,5	114,5 x 20,5
	3,0	129 x 23
49700	4,0	144 x 29
	5,0	165 x 33
	6,0	186 x 38
	8,0	208 x 44
	10,0	234 x 50







No. 911LG-WM9

Ball-ended hexagon key -Workshop stand (mm)

9-piece.
Key: ball-ended hexagon key no. 911LG, extra long (mm),
CHROME VANADIUM, hardened, nickel-plated. Stands: single-grade, impact-resistant plastic, with clips for connecting further workshop stands.

Order	Contents: A/F	Weight
no.		[g]
42341	1.5, 2, 2.5, 3, 4, 5, 6, 8, 10 mm	615



Recommendations



No. 906-WM9, page 12



No. 918-HT8C, page 40



No. 911LG-BM8C

Ball-ended hexagon key - Key box

8-piece.

Key: ball-ended hexagon key no. 911LG, extra long (mm), CHROME VANADIUM, hardened, steel-grey. Box: impact-resistant plastic with self-service rack slot.

Order	Contents: A/F	LxWxH	Weight
no.			[g]
46011	2, 2.5, 3, 4, 5, 6, 8, 10 mm	265 x 88 x 17	530







No. 911LG-HM9C, page 26



No. 911L-BM8D, page 18

No. 911LG-BM8D

Ball-ended hexagon key - Key box

8-piece

Key: ball-ended hexagon hey no. 911LG extra long (mm), CHROME VANADIUM, hardened and nickel-plated. Box: impact-resistant plastic with self-service rack slot.

Order	Contents: A/F	LxWxH	Weight
no.			[g]
46078	2, 2.5, 3, 4, 5, 6, 8, 10 mm	265 x 88 x 17	530



Recommendations



No. 911LG-WM9, page 27



No. 911LG-HM9F, page 23

No. 909EG7

Ball-ended SCHRAUB-boy

Grip: from ergonomic 2-component housing. **Lift mechanism** offers convenient access to the blades. Blades: hardened and **nickel-plated**.

Order	Contents: A/F	Weight
no.		[g]
45641	2.5, 3, 4, 5, 6, 8, 10	280



Recommendations



No. 906M, page 9



No. 910, page 9



No. 966QGE

Double hexagon key (metric) with ergonomic 2-component T-grip

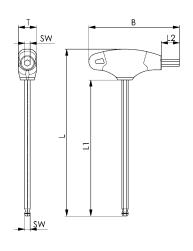
Blade: CHROME VANADIUM, hardened and chromium-plated, with black tip.

Grip: impact-resistant plastic (cadmium-free), black/red with lateral take-off.

Short arm for final tightening. Long ball-head blade for speed.

Order	sw	L1	В	L	L2	Т	Weight
no.	[mm]						[g]
47670	3	125	75	151	15	16	25
47613	4	125	75	151	15	16	33
47621	5	150	100	184	20	21	60
47639	6	150	100	184	20	21	83





Recommendations



No. 909EG7, page 28

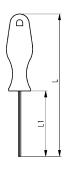
No. 906GE

Ball-ended hexagon key (metric) with ergonomic 2-component screwdriver grip

Blade: CHROME VANADIUM, hardened and nickel-plated. Grip: impact-resistant plastic (cadmium-free), black/red.

Order	sw	L1	L	Weight
no.	[mm]			[g]
45757	2,5	100	190	35
45765	3,0	100	190	35
45773	4,0	100	200	50
45781	5,0	100	200	75





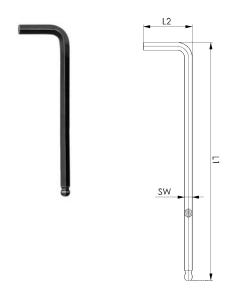




No. 911G-C

Ball-ended hexagon key (metric)

CHROM VANADIUM, hardened, steel-grey.



Order	SW	L1 x L2	Weight
no.	[mm]	[mm]	[g]
46458	1,5	46,5 x 15,5	1
46474	2,0	52,0 x 18,0	2
46490	2,5	58,5 x 20,5	3
46516	3	66 x 23	5
46532	4	74 x 29	11
46557	5	85 x 33	20
46573	6	96 x 38	32
46599	8	108 x 44	65
46466	10	122 x 50	113

Recommendations



No. 911G-TM7, page 30



No. 911G-BM10, page 30

No. 911G-BM10

Ball-ended hexagon key - Key box

Keys: ball-ended hexagon key (metric) no. 911G, short version, CHROME VANADIUM, hardened and steel-grey. Box: impact-resistant plastic with self-service rack slot.



Order	Contents: A/F	LxWxH	Weight
no.			[g]
46052	2, 2.5, 3, 4, 5, 6, 8, 10 mm	170 x 88 x 17	320

Recommendations



No. 911LG-HM9F, page 23



No. 911LG-HZ13D, page 33

No. 911G-TM7

Ball-ended hexagon key - Key wallet

7-piece set.

Keys: ball-ended hexagon key (metric) no. 911G, short version, CHROM VANADIUM, hardened, **steel-grey**.
Plastic wallet with slot for self-service rack and reusable closure.

Order	Contents: A/F	Weight
no.		[g]
46102	1.5, 2, 2.5, 3, 4, 5, 6 mm	75



Recommendations



No. 911TZ, page 34



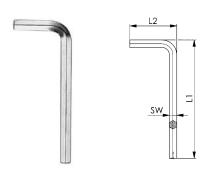
No. 908-TT9, page 36



No. 2936DZ

Hexagon keys (inch)

CHROM VANADIUM, hardened and **nickel-plated**. End face machined, edges of end face chamfered.



Order	sw	sw	L1 x L2	Weight
no.	[mm]	[inch]	[mm]	[g]
43299	1,3	0,05	41 x 13	0,7
43307	1,59	1/16	47 x 16	1,0
42648	2,0	5/64*	52,0 x 18,0	1,8
43323	2,38	3/32	58 x 20	2
43331	3,18	1/8	66 x 23	5
42671	4,0	5/32*	74 x 29	10
43356	4,76	3/16	85 x 33	15
43364	5,56	7/32	91 x 36	23
43372	6,35	1/4	96 x 38	31
42705	7,0	9/32*	102 x 41	43
42713	8,0	5/16*	108 x 44	59
43406	9,53	3/8	122 x 50	92
43422	12,70	1/2	145 x 63	206
43448	15,88	5/8	176 x 76	350
42788	19,0	3/4*	199 x 89	617
42796	22,0	7/8*	222 x 102	920
43471	25,40	1	275 x 125	1390

The 0.05" A/F key is in fact 1.27 mm, which is precisely 0.05".

Keys marked * correspond to the metric size. Above 5/32" A/F they are marked with both sizes.

Recommendations



page 34

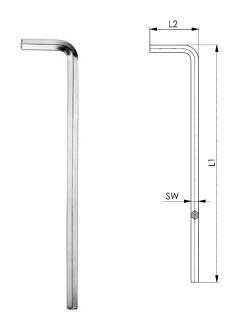


No. 911HZ 9D, page 32

No. 2936LDZ

Hexagon keys (inch), long version

CHROM VANADIUM, hardened and nickel-plated. End face machined, edges of end face chamfered.



Order	SW	SW	L1 x L2	Weight
no.	[mm]	[inch]	[mm]	[9]
43273	1,59	1/16	92 x 16	1,5
42895	2,0	5/64*	102,0 x 18,0	3,0
43539	2,38	3/32	114 x 20	3,5
43547	3,18	1/8	129 x 23	7,4
43604	3,57	9/64	140 x 26	12
42937	4,0	5/32*	144 x 29	18
43562	4,76	3/16	165 x 33	26
43588	6,35	1/4	186 x 38	54
43596	7,0	9/32*	197 x 41	74
42960	8,0	5/16*	208 x 44	100
43612	9,53	3/8	234 x 50	156
43638	12,70	1/2	277 x 89	360
43018	19,0	3/4*	379 x 89	1100

Keys marked * correspond to the metric size. Above 5/32" A/F they are marked with both sizes.

Recommendations





page 33



No. 911HZ 9D

Key holder (inch)

with inch hexagon keys no. 2936DZ, 9-piece set.
Keys: CHROME VANADIUM, hardened and **nickel-plated**.
End face machined. Edges of end face chamfered.
Holder: with slot for self-service rack.

Order	Contents: A/F	
no.		[g]
44156	1/16, 5/64, 3/32, 1/8, 5/32, 3/16, 3/16, 1/4, 5/16, 3/8"	232





No. 911LG-HZ13D, page 33



No. 911-HM9D, page 20



page 30

No. 911L-HZ 9D

Key holder (inch)

with inch hexagon keys no. 2936LDZ, **extra long**, 9-piece set. Key: CHROME VANADIUM, hardened and **nickel-plated**. End face machined. Edges of end face chamfered. Holder: with self-service rack slot

Order	Contents: A/F	Weight
no.		[g]
44164	1/16, 5/64, 3/32, 1/8, 5/32, 3/16, 1/4, 5/16, 3/8"	395



No. 911L-HM9D, page 20

Subject to technical alterations.

page 40



No. 911LG-HZ13D

Key holder, ball-ended (inch)

with ball-ended inch hexagon keys, **extra long**, 13-piece set. Key: CHROME VANADIUM, hardened and **nickel-plated**. End face machined. Edges of end face chamfered. Holder: with self-service rack slot.

Order	Contents: A/F	Weight
no.		[g]
44180	0,05, 1/16, 5/64, 3/32, 7/64, 1/8, 9/64, 5/32, 3/16, 7/32, 1/4, 5/16, 3/8"	440









No. 918-HT8C, page 40



No. 911BZ7

Key box (inch)

with inch hexagon keys no. 2936DZ, 7-piece set.
Keys: CHROME VANADIUM, hardened and **nickel-plated**.
End face machined. Edges of end face chamfered.
Box: from impact-resistant **plastic** with self-service rack slot.

Order	Contents: A/F	L×W×H	Weight
no.			[g]
44842	5/64, 3/32, 1/8, 5/32, 3/16, 7/32, 1/4"	133x72x14	140



Recommendations



No. 911TZ, page 34



No. 911BM7D, page 17



No. 6911 BM7, page 21

No. 911TZ

Key wallets (inch)

with inch hexagon keys no. 2936DZ 9, 11 and 14-piece set. Keys: CHROME VANADIUM, hardened and **nickel-plated**. End face machined. Edges of end face chamfered. Plastic wallet with slot for self-service rack and reusable closure.

Order	Order Size Contents: A/F		Weight
110.			[g]
43893	9	0.05, 1/16, 5/64, 3/32, 1/8, 5/32, 3/16, 7/32, 1/4"	100
43901	11	0.05, 1/16, 5/64, 3/32, 1/8, 5/32, 3/16, 7/32, 1/4, 5/16, 3/8"	250
43919	14	0.05, 1/16, 5/64, 3/32, 1/8, 5/32, 3/16, 7/32, 1/4, 5/16, 3/8, 7/16, 1/2, 9/16"	850



Recommendations



No. 911TM, page 18



page 30



TORX-Screwdrivers

TORX® is a registered trademark of Camcar/Textron Inc.

PROFILE

The wave-profile provides a large surface for force and torque transfer

- > optimum grip and long tool-life
- > see table on right for test torques.

MATERIAL

highly alloyed CHROME-VANADIUM steel

EXECUTION AND SURFACE FINISH

- > hardened and steel-grey
- > hardened and chromium-plated

SCREWDRIVERS WITH HANDLE,

for TORX-screws, compliment the well-known advantages of this type of screw.

> best possible force transfer by handy gripforms.

Table showing TORX-sockets for thread diameters and types of screw.

	TOI	RX®	Test	Screws with TORX-sockets								
M			torque	metric (M)					Self-tapping (St)			
9	Size	A mm	Nm	DIN 4762 DIN 912	DIN 963 DIN 965	DIN 964 DIN 966	DIN 7984 DIN 6912	DIN 7985	DIN 7991	DIN 7981	DIN 7972 DIN 7982	DIN 7973 DIN 7983
	T 6 T 7	1,70 1,99	0,75 1,4	*	*	*	*	*	*	*	*	*
	T8 T9	2,31 2,50	2,2 2,8	2,5	2,5	2,5 -	- -	2,5	-	2,9	2,9	2,9 -
	T10 T15	2,74 3,27	3,7 6,4	3	3 3,5	3 3,5	3 -	3 3,5	3 -	3,5 3,9	3,5 3,9	3,5 3,9
	T20 T25	3,86 4,43	10,5 15,9	4 5	4 5	4 5	4 5	4 5	4 5	4,2 4,8/5,5	4,2 4,8/5,5	4,2 4,8/5,5
	T27 T30	4,99 5,52	22,5 31,1	* 6	* 6	* 6	* 6	* 6	* 6	6,3	6,3	* 6,3
	T40 T45	6,65 7,82	54,1 86,2	8	8 *	8 *	8	8	8	- *	- *	- *
	T50 T55	8,83 11,22	132 252	10 12	10 –	10 –	10 12	10 -	10 12	- -	- -	- -

^{*} Special screws

No. 908

TORX angled key

CHROM VANADIUM, hardened, steel-grey.



Order	TORX	A	L1 x L2	Weight
no.			[mm]	[g]
46540	Т6	1,70	44,5 x 18,5	1,9
46565	T 7	1,99	50,5 x 18,5	2,0
46581	Т8	2,31	51 x 19	2,8
46607	Т9	2,50	51 x 19	3,4
46615	T10	2,74	54 x 20	3,6
46623	T15	3,27	57,5 x 21,5	5,2
46631	T20	3,86	61 x 23	6,5
46649	T25	4,43	64,5 x 24,5	9,4
46656	T27	4,99	69,5 x 26,5	15
46664	T30	5,52	76 x 30	20
46672	T40	6,65	83 x 33	31
46680	T45	7,82	91 x 37	44
46698	T50	8,83	95 x 32	62
46706	T55	11,22	108 x 35	126





TORX-Screwdrivers

No. 908-TT9

TORX key wallet

with TORX Key no. 908, 9-piece set.
Keys: CHROME VANADIUM, hardened and steel-grey.
Plastic wallet with slot for self-service rack and reusable closure.

Order	Contents TORX		
no.		[g]	
43836	T6, 7, 8, 9, 10, 15, 20, 25, 30	65	



Recommendations



No. 918-HT8C, page 40

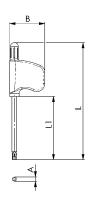
No. 907SH

TORX keys with flag-type grip

Blade: CHROME-VANADIUM, hardened and **steel-grey**. Grip: impact-resistant plastic (cadmium-free), green.

Order	TORX	А	L1	В	L	Weight
no.						[g]
46185	T5	1,42	35	22	69	3,5
46847	T6	1,70	35	22	69	3,6
46854	T7	1,99	35	22	69	3,7
46862	T8	2,31	40	22	74	5,8
46870	Т9	2,50	40	22	74	6,3
46888	T10	2,74	40	22	74	6,8
46896	T15	3,27	45	22	79	7,5
46987	T20	3,86	45	22	79	8,0







No. 929MB-25, page 41



No. 907Q-WT7, page 38



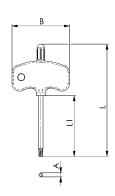
No. 907S

TORX key with small grip

Blade: CHROME-VANADIUM, hardened and **steel-grey**. Grip: impact-resistant plastic (cadmium-free), green.

Order	TORX	А	L1	В	L	Weight
no.						[g]
46730	T 6	1,70	35	38	70	14
46748	T 7	1,99	35	38	70	14
46755	T 8	2,31	40	38	75	14
46763	Т 9	2,50	40	38	75	15
46771	T10	2,74	40	38	75	15





Recommendations



No. 929SB-33, page 41

No. 907LE

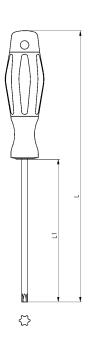
TORX key with ergonomic 2-component screwdriver grip

Blade: CHROME-VANADIUM, hardened and chromium-plated with black tip.

Grip: impact-resistant plastic (cadmium-free), black/green.

Order	TORX	А	L1	L	Weight
no.					[g]
47407	Т8	2,31	60	140	37
47415	Т9	2,50	60	140	37
47423	T10	2,74	80	160	39
47431	T15	3,27	80	170	41
47449	T20	3,86	100	190	56
47456	T25	4,43	100	200	60





Recommendations



No. 918-HT8C, page 40





No. 907Q

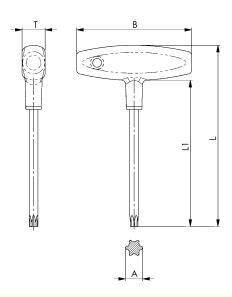
TORX key with T-grip

Blade: CHROME VANADIUM, hardened and chromium-plated,

Handle: homogeneous, impact-resistant plastic (cadmium-free), green.

Order	TORX	А	В	L	L1	Weight
no.						[g]
45906	Т9	2,50	80	125	100	35
45914	T10	2,74	80	125	100	35
45922	T15	3,27	80	125	100	36
45930	T20	3,86	100	130	100	60
45948	T25	4,43	100	130	100	60
45955	T27	4,99	100	130	100	70
45963	T30	5,52	100	130	100	75
45989	T40	6,65	100	130	100	80
46029	T50	8,83	100	180	150	130









No. 907Q-WT7, page 38

No. 907Q-WT7

TORX workshop stand

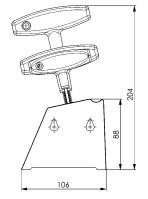
With T-grip key no. 907Q, 7-piece set. Blades: CHROME VANADIUM, hardened and **chrome-plated**,

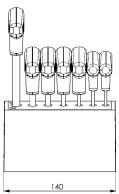
with black tip.

Handle: homogeneous, impact-resistant plastic (cadmium-free), green.

Stand: homogeneous, impact-resistant **plastic**, with connection clip for attaching additional workshop stands.

Order	Contents: TORX x blade length L1	Weight
no.		[g]
46722	T10x100, T15x100, T20x100, T25x100, T30x100, T40x100, T50x150	620









Space for two additional TORX keys

Recommendations



No. 906Q-WM7, page 13



page 27



No. 918-HT8F

COLOR ball-ended TORX key - key holder

8-piece. Key: CHROME VANADIUM, **long**, hardened, **nickel-plated** and colour-coded.

Order	Contents TORX	Weight
no.		[g]
48918	T9, 10, 15,20, 25, 27, 30, 40	147

Advantage:

- Quick location
- powder-coated **colour-coding** by size
- no risk of confusion







No. 911LG-H100F, page 24



No. 929SB-33, page 41





No. 908L-HT13C

TORX key holder

with TORX keys, **extra long**, 13-piece set. Key: CHROME VANADIUM, hardened, **steel-grey**. Holder: with self-service rack slot.

Order	Contents TORX	Weight
no.		[g]
45369	T5, 6, 7, 8, 9, 10, 15, 20, 25, 27, 30, 40, 50	440





No. 918-HT8C

Ball-ended TORX hexagon key

with TORX ball-ended hexagon keys, **long**, 8-piece set. Key: CHROME VANADIUM, hardened, **steel-grey**. Holder: with self-service rack slot.

Order	Contents TORX	Weight
no.		[g]
48900	T9, 10, 15, 20, 25, 27, 30, 40	165





Recommendations



No. 907Q-WT7, page 38



No. 911HZ 9D, page 32



No. 911-HM9C, page 19



No. 929MB-25

Mini-Bit-Set made of high quality tool steel

with screwdriver holder and magnetic extension. two-component box, black-orange.
Bits from high-quality tool steel, hardened, zinc-plated, colour-coded.



Order	LxWxH	Weight
no.		[g]
48264	67 x 22 x 117	200

Design:

In practical plastic box, with screwdriver holder and magnetic extension. Content:

- 7 Hexagon socket screwdriver: 0.7 0.9 1.3 1.5 2.0 2.5 3.0 mm
- 4 PHILLIPS screwdriver: 000 00 0 1
- 2 POZI screwdriver: 0 1
- 5 Slotted screwdriver: 1.0 1.5 2.0 2.5 3.0 mm
- 6 TORX screwdriver: T4 T5 T6 T7 T8 T9
- 1 Bit holder, magnetic
- 1 Screwdriver holder, aluminium

Application:

Ideal for use in the model-making and electrical industries.

Advantage:

- Quickly locate the required bits required through colour-coding
- Simply push the button to open the box
- Including storage pocket for your screws
- Magnetic holder for easy handling







No. 918-HT8F, page 39



No. 907SH, page 36

No. 929SB-33

Precision-Bit Set made of high quality tool steel

with quick change bit holder.
Two-component box, black-orange.
Bits from high-quality tool steel, hardened, zinc-plated, colour-coded.



Order	LxWxH	Weight
no.		[g]
48280	67 x 22 x 117	295

Design:

In practical plastic box, with quick change bit holder. Content:

- 4 hexagon socket screwdrivers: 3 4 5 6 mm
- 4 PHILLIPS screwdriver: 1 2 2 3
- 4 screwdriver POZI: 1 2 2 3
- 4 screwdriver slot: 3 4 5 6 mm
- 8 TORX screwdrivers: T8- T10 T15 T20 T25 T27 T30 T40
- 7 TAMPER TORX: T10 T15 T20 T25 T27 T30 T40
- 1 bit-adapter: 1/4" x 1/4" quick change bit holder

Application:

The perfect companion for your daily work and your hobby.

Advantage:

- Quickly locate the required bits required through colour-coding
- Simply push the button to open the box
- Quick change bit holder for easy handling



Recommendations



No. 908L-HT13C, page 40



No. 907Q-WT7, page 38



TOOLS FOR THREADED FASTENERS FOR TRADE AND INDUSTRY.

Troughout the world, AMF is a hallmark for high-quality screwdriving tools for tradespeople and industry.

Our products prove themselves millions of times every day.

FROM DIN TO COMPANY STANDARDS.

Technical perfection is our standard. The results of this quality: a long working-life, precise transmission of force and thus the greatest possible safety, and user-friendliness in every detail. From socket wrenches to hook wrenches, from pin wrenches to open-ended spanners, from drill drift to fire hydrant key, we have a broad and balanced program of screwdriving tools. Made of alloy steels with appropriate plated finishes for all applications. The following pages will give you an overview of this wide spectrum.

MADE-TO-MEASURE, FROM SMALL TO ENORMOUS.

One of our specialities is the manufacturer of special tools to customers' individual requirements. Special tools can also be made from existing ones but modified to meet your requirements. A drawing or sketch and the quantity required are all the information we need to quote.



Size	DIN 1804	Σ	KM DIN 981	KML	KMT	DIN 70852 M	DIN 11851-F DN
12 - 14	-	-	-	-	-	-	-
16 - 20	6 8	-	-	-	-	- 10	-
25 - 28	10 12	15 17	2 3	-	- 0	- 16	-
30 - 32	14 16	- 20	- 4	-	1 -	18 20	-
34 - 36	18 20	-	-	-	-	- 22	-
38 - 45	26	25 30	5 6	-	-	24 -	10 15
40 - 42	22 24	-	-	-	4	26 28	-
45 - 50	26 28 - 30	30 -	6		-	- 35	-
52 - 55	32 35	35 -	7 -	-	-	-	20
58 - 62	38 40 - 42	40 -	8 -	-	-	- 45	- 25
65 - 70	-	45 50	9 10	-	- 9	48 52	- 32
68 - 75	45 48 - 50	- 55	- 11	-	- 10	50 55	-
80 - 90	52 - 55 58 - 60	60 -	12 -	-	- 12	60 70	-
85 - 92	-	65 70	13 14	-	-	65 -	- 50
95 - 100	62 - 65 68 - 70	-	-	-	13 14	75 80	-
98 - 105	-	75 80	15 16	-	- 15	-	-

			1000				
Size	DIN 1804	Σ	DIN981 KM	KML	KMT	DIN 70852 M	DIN 11851-F DN
110 - 115	72 - 75 80	85 -	17 -	-	16 -		65
120 - 130	85 90	90 100	18 20		17 19	- 105	-
135 - 145	95 100	110 120	22 -	- 24	20 22	- 115	-
155 - 165	105 - 110 115 - 120	120 - 130 130 - 140	24 26	26 28	24 26	125 135	-
180 - 195	125 - 130 140	140 - 150 150	28 30	30 -	- 32	150 -	-
205 - 220	150 160	- 170 - 190	- 34	- 38	34	175 180	-
230 - 245	170 180	180	36 -	-	-	190 -	-

	DIN1804	DI	N981				
Size	M	Tr	нм				
260 - 270	190 200	220x4 210x4	3044 42 T	-	-	-	-
280 - 300	-	220x4 240x4	44 T 48 T	-	-	-	-
300 - 320	-	240×4 250×4	48 T 50 T	-	-	-	-
320 - 345	-	250×4 -	50 T	-	-	-	-
350 - 375	-	-	-	-	-	-	-
380 - 400	-	-	-	-	-	-	-
480 - 500	-	-	-	-	-	-	-



ADJUSTABLE HOOK WRENCHES WITH NOSE NO. 771C AND NO. 771MD (CAT.-P. 50)

Size	DIN 1804		DIN 981		DIN 11851-F
	M	M	KM	KML	DN
20 - 42	8 - 24	12 - 25	1 - 5	=	10
45 - 90	26 - 60	30 - 65	6 - 13	=	15 - 50
95 - 165	62 - 120	75 - 140	15 - 26	24 - 28	65 - 100





HOOK WRENCHES NO. 775 (CAT.-P. 46, 48)

Size	DIN 1804		DIN 981		KAAT	DIN 11851-F	DIN 70852
	M	M	KM	KML	KMT	DN	M
20 - 35	8 - 18	12 - 20	1 - 4	-	0 - 2	-	10 - 20
35 - 60	20 - 38	25 - 40	5 - 8	-	3 - 7	10 - 20	22 - 42
60 - 90	40 - 60	45 - 65	9 - 13	-	8 - 12	25 - 40	42 - 70
90 - 155	58 - 110	70 - 130	14 - 24	24, 26	13 - 24	50 - 100	70 - 125
155 - 230	105 - 170	120 - 190	24 - 36	26 - 38	24 - 38	125 - 150	125 - 190

HOOK WRENCHES DIN 1810B AND NO. 776 (CAT.-P. 45, 47, 49, 50)

1810B Size	DIN 1816 M	776 Size
16 - 18	6	16 - 22
20 - 22	8	
25 - 28	10	
25 - 26	12	22 - 35
30 - 32	14	22 - 30
30 - 32	16	
34 - 36	18	
34 - 36	20	
40 - 42	22	
40 - 42	24	
	26	
45 - 50	28	35 - 60
	30	
52 - 55	32	
52 - 55	35	
58 - 62	38	
36 - 62	40	60 - 90

1810B Size	DIN 1816 M	776 Size	
58 - 62	42		
	45		
68 - 75	48		
	50	60 - 90	
	52	00 - 90	
80 - 90	55		
80 - 90	58		
	60		
	62		
95 - 100	65		
95 - 100	68		
	70		
	72	95 - 155	
110 - 115	75		
	80		
120 - 130	85		
120 - 130	90		
	STATE OF THE PARTY OF THE PARTY.	the second second second second	

1810B Size	DIN 1816 M	776 Size
135 - 145	95	
135 - 145	100	95 - 155
	105	90 - 100
155 - 165	110	
155 - 165	115	
	120	
	125	
180 - 195	130	165 - 230
	140	100 - 230
205 - 220	150	
203 - 220	160	
230 - 245	170	
230 - 245	180	_
260 - 270	190	_
200 - 270	200	-



Hook wrench with nose

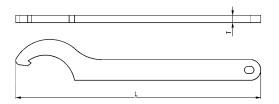
DIN 1810A

Hook wrench with nose

for grooved nuts according to DIN 1804 and bearing nuts according to DIN 981.

Tempered steel, hardened and blued in black oxide finish. Rounded edges for better handling.





Recommendations



No. 775C, page 48

No. 771Md, page 50

Order no.	Size D1 - D2	L	Т	Weight
110.				[g]
54585	12- 14	110	3	25
54593	16- 20	110	3	25
54601	25- 28	136	4	45
54619	30- 32	136	4	50
54627	34- 36	170	5	90
54387	38- 45 *	170	5	95
54635	40- 42	170	5	90
54643	45- 50	206	6	155
54650	52- 55	206	6	160
54668	58- 62	240	7	260
54403	65- 70 *	240	7	255
54676	68- 75	240	7	255
54684	80- 90	280	8	410
54429	85- 92 *	280	8	410
54692	95-100	280	8	405
54445	98- 105 *	290	8	405
54700	110-115	335	10	745
54718	120-130	335	10	720
54726	135-145	385	10*	1000
54734	155-165	385	10*	965
54742	180-195	470	10*	1500
54759	205-220	470	10*	1580
54767	230-245	568	10*	2250
54775	260-270	568	10*	2250
54783	280-300	680	15	5150
54841	300-320	695	15	5100
54791	320-345	695	15	5200
54809	350-375	735	15	5200
54817	380-400	770	15	6700
54825	480-500	988	20	13000
54825		988		-

Size not included in DIN, dimensions similar to DIN

On request:

Intermediate sizes and other material thicknesses for quantities above 100 on request. Available in stainless steel on request (up to 6 mm thick).

DIN 1810AD

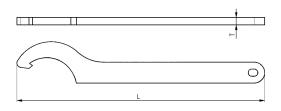
Hook wrench with nose

for grooved nuts to DIN 1804 and bearing nuts to DIN 981. Special steel, machined nose, edges ground, hardened and high-grade zinc-plated.
Rounded edges for better handling.



Order	Size	L	Т	Weight
no.				[g]
55103	16- 20	110	3	25
55111	25- 28	136	4	45
55129	30- 32	136	4	50
55137	34- 36	170	5	90
55152	40- 42	170	5	90
55160	45- 50	206	6	155
55178	52- 55	206	6	160
55186	58- 62	240	7	260
55202	68- 75	240	7	255
55210	80- 90	280	8	410
55236	95-100	280	8	405
55251	110-115	335	10	745
55269	120-130	335	10	720
55277	135-145	385	10*	1000
55285	155-165	385	10*	965

^{*} Thickness not to DIN



Recommendations



No. 775NI, page 48



Hook wrench with pin

DIN 1810B

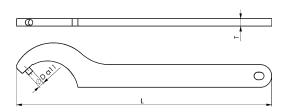
Hook wrench with pin

for nuts with radial holes to DIN 1816. Special steel, hardened and **blued**. **Rounded edges for better handling.**



Order	Size	dia. D	L	Т	Weight
no.					[9]
54874	12- 14	2,0	110	3	25
54882	16- 18	2,5	110	3	25
54890	20- 22	2,5	110	3	25
54908	25- 28	3	136	4	55
54916	30- 32	4	136	4	55
54924	34- 36	4	170	5	100
54932	40- 42	4	170	5	100
54940	45- 50	5	206	6	165
54957	52- 55	5	206	6	165
54965	58- 62	5	240	7	270
54973	68- 75	6	240	7	270
54981	80- 90	6	280	8	410
54999	95-100	8	280	8	410
55004	110-115	8	335	8*	610
55012	120-130	8	335	8*	610
55020	135-145	8	380	8*	790
55038	155-165	8	380	8*	790
55046	180-195	10	470	10*	1500
55053	205-220	10	470	10*	1580
55061	230-245	10	568	10*	2250
55079	260-270	10	568	10*	2250

^{*} Thickness not to DIN (..) similar DIN.



On request:

Intermediate sizes or other pin diameters for quantities above 100 on request. Avaible in stainless steel on request (up to 6 mm thick).

dia. D

L

Т

Weight

[g]

Recommendations





No. 776C, page 49

Order

No. 776Md, page 50

Size

DIN 1810BD

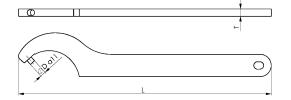
Hook wrench with pin

for nuts with radial holes to DIN 1816. Special steel, hardened and **high-grade zinc-plated**. **Rounded edges for better handling**.



	55400	16- 18	2,5	110	3	25
	55418	20- 22	2,5	110	3	25
	55426	25- 28	3	136	4	55
	55434	30- 32	4	136	4	55
	55442	34- 36	4	170	5	100
	55459	40- 42	4	170	5	100
	55467	45- 50	5	206	6	165
	55475	52- 55	5	206	6	165
	55483	58 -62	5	240	7	270
	55491	68- 75	6	240	7	270
à	55509	80- 90	6	280	8	410
	55517	95-100	8	280	8	410
	55525	110-115	8	335	8*	630
	55533	120-130	8	335	8*	630
	55541	135-145	8	380	8*	800
	55558	155-165	8	380	8*	800

^{*} Thickness not to DIN



Recommendations



No. 758S, page 52



Hinged hook wrench, assembly version

ASSEMBLY VERSION

Advantages:

- > Lightweight keys, for frequent actuation, reduced fatigue
- > Short version, fits into every pocket and toolbox

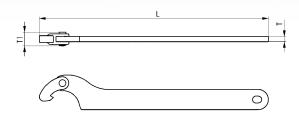
No. 775SC

Hinged hook wrench with nose, assembly version

for grooved nuts to DIN 1804 and bearing nuts to DIN 981. Special steel, hardened and **blued**. **Rounded edges for better handling.**

Order	Size	L	Т	T1	Weight
no.					[g]
56697	20-35	135	3	8	40
56705	35-60	175	4	11	85
56713	60-90	240	6	13	250
56721	90-155	300	7	15	425
56739	155-230	420	8	18	1015





Recommendations



No. 771, page 50

No. 775SNI

Hinged hook wrench with nose, assembly version, stainless steel

for grooved nuts to DIN 1804, bearing nuts to DIN 981 and for couplings and fittings to DIN 11851.

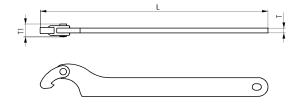
Stainless steel.

Rost frei

Rounded edges for better handling.



Order	Size	L	Т	T1	Weight
no.					[g]
56796	20-35	135	3	8	35
56804	35-60	175	4	11	75
56812	60-90	240	5	13	185
56820	90-155	300	6	15	320
56838	155-230	420	8	18	860



Recommendations



No. 771Md, page 50



Hinged hook wrench, assembly version

ASSEMBLY VERSION

Advantages:

- > Lightweight keys, for frequent actuation, reduced fatigue
- > Short version, fits into every pocket and toolbox
- > All common pin diameters available.

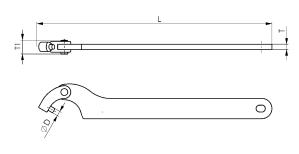
No. 776SC

Hinged hook wrench with pin, assembly version

for nuts with radial holes to DIN 1816. Special steel, hardened and blued. Rounded edges for better handling.

Order	Size	dia. D	L	Т	T1	Weight
no.						[g]
51821	20-35	2,5	135	3	8	40
51839	20-35	3,0	135	3	8	40
51854	35-60	4,0	175	4	11	85
51862	35-60	5,0	175	4	11	85
51870	60-90	5,0	245	6	13	250
51888	60-90	6,0	245	6	13	250
51896	90-155	6,0	300	7	15	425
51904	90-155	8,0	300	7	15	425
51912	155-230	8,0	420	8	18	1015






Recommendations





No. 776C, page 49

No. 776Md, page 50



Subject to technical alterations.

Hinged hook wrench, industrial version

INDUSTRIAL VERSION

Advantages:

- > Longer shank for increased torque
- > Extended hook for greater contact and safer use
- > Strengthened rivet increases working life and permits transmission of greater forces, especially with smaller sizes
- > Even movement due to additional spring washer, one-handed operation possible

No. 775C

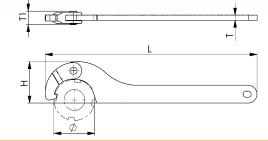
Hinged hook wrench with nose, industrial version

for grooved nuts to DIN 1804 and bearing nuts to DIN 981. Special steel, hardened and **blued**. With hole for hanging up. Extended hook and shank, strengthened rivet, spring washer.

Rounded edges for better handling.

Order no.	Size Ø	L	Н	Т	T1	Weight
						[g]
51649	20- 35	165	27	4	10,5	85
51656	35- 60	210	41	5	12,5	170
51664	60- 90	280	57	6	14,5	360
51672	90- 155	335	80	7	17,5	610
51680	155-230	460	116	8	17,5	1200





No. 775D

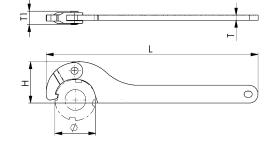
Hinged hook wrench with nose, industrial version

for grooved nuts to DIN 1804 and bearing nuts to DIN 981. Special steel, edges ground, hardened and **nickel-plated**. With hole for hanging up. Extended hook and shank, strengthened rivet, spring washer.

Rounded edges for better handling.

Order no.	Size Ø	L	Н	Т	T1	Weight
51730	20 - 35	165	27	4	10,5	85
51748	35 - 60	210	41	5	12,5	170
51755	60 - 90	280	57	6	14,5	360
51763	90 -155	335	80	7	17,5	610
51771	155 -230	460	116	8	17,5	1200





No. 775NI

I Rost ↓

Hinged hook wrench with nose, industrial version, stainless steel

for grooved nuts to DIN 1804, bearing nuts to DIN 981 and for couplings and fittings to DIN 11851.

Stainless steel. With hole for hanging up.

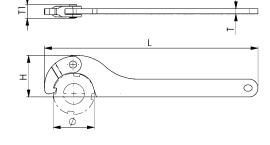
Extended book and shock strengthened rivet spring was

Extended hook and shank, strengthened rivet, spring washer.

Rounded edges for better handling.

frei		
INOX STAINLESS STEEL		
3	Amen servani	

Order	Size Ø	L	н	Т	T1	Weight
no.						[g]
52183	20- 35	165	27	4	10,5	85
52191	35- 60	210	41	5	12,5	170
52209	60- 90	280	57	6	14,5	360
52217	90- 155	335	80	6	17,5	580
52225	155-230	460	116	8	17.5	1200





Hinged hook wrench, industrial version

INDUSTRIAL VERSION

Advantages:

- > Longer shank for increased torque
- > Extended hook for greater contact and safer use
- > Strengthened rivet increases working life and permits transmission of greater forces, especially with smaller sizes
- > Even movement due to additional spring washer, one-handed operation possible
- > Improved ratio of pin diameter to nut diameters

No. 776C

Hinged hook wrench with pin, industrial version

for nuts with radial holes to DIN 1816. Special steel, hardened and **blued**. With hole for hanging up. Extended hook and shank, strengthened rivet, spring washer and optimised radial areas. **Rounded edges for better handling**.

Order	Size	dia. D	L	Т	T1	Weight
no.						[g]
53058	16-22	2,5	135	3	7,5	50
53066	22-35	3,0	165	4	10,5	85
53074	35-60	4,0	205	5	12,5	170
53181	60-90	5,0	280	6	14,5	380
53082	60-90	6,0	280	6	14,5	380
53090	95-155	6,0	335	7	17,5	610
53199	95-155	8,0	335	7	17,5	610
53173	165-230	8,0	460	8	17,5	1200
53108	165-230	10,0	460	8	17,5	1200

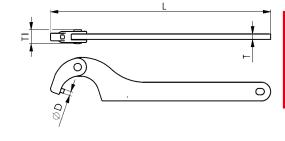
Sizes 16-22 without retaining ring.







No. 776Md, page 50 DIN 1810B, page 45



No. 776D

Hinged hook wrench with pin, industrial version

for grooved nuts to DIN 1816.

Special steel, hardened and **nickel-plated**. With hole for hanging up.

Extended hook and shank, strengthened rivet, spring washer and optimised radial areas.

Rounded edges for better handling.

Order	Size	dia. D	L	Т	T1	Weight
no.						[g]
53116	16-22	2,5	135	3	7,5	50
53124	22-35	3,0	165	4	10,5	85
53132	35-60	4,0	205	5	12,5	170
53140	60-90	6,0	280	6	14,5	380
53157	95-155	6,0	335	7	17,5	610
53165	165-230	10,0	460	8	17,5	1200

Sizes 16-22 without retaining ring.



Recommendations



DIN 1810BD, page 45 No. 250, page 57

Hook wrenches



No. 771

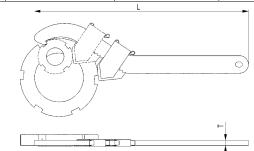
Adjustable hook wrench with nose

for grooved nuts to DIN 1804 and bearing nuts to DIN 981. Special steel, hardened and **blued**.

Rounded edges for better handling.

Order no.	Size	L	Т	Weight [g]
51201	20- 42	180	4	100
51219	45- 90	250	6	250
51227	95-165	335	10	710





No. 771Md

Adjustable hook wrench with nose and torque wrench socket

for grooved nuts to DIN 1804 and bearing nuts to DIN 981. Special steel, hardened and **blued**.

Drive: square socket

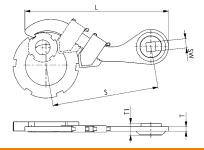
Order	Size	Drive SW	L	S	т	T1	Weight
no.		[inch]					[g]
51516	20 - 42	1/2	135	100	4	16,0	165
51532	45 - 90	1/2	192	150	6	16,0	310
557065	95 - 165	1/2	272	200	10	16,0	680
51557	95 - 165	3/4	298	220	10	20,5	910

Note:

The set value for the torque wrench is dependant on insertion dimension "S".

The operating manual provided with your torque wrench contains the requisite information and calculation formulae.





No. 776Md

Hinged hook wrench with pin and torque wrench socket

For nuts with radial holes to DIN 1816. Special steel, hardened and **blued**. Drive: square socket

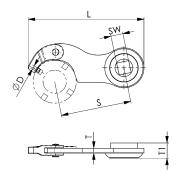
Order	Size	Drive SW	dia. D	L	S	Т	T1	Weight
no.		[inch]						[g]
52753	35-60	1/2	4	120	75	5	16,0	185
52761	60-90	1/2	6	168	100	6	16,0	320
565653	95-165	3/4	6	205	125	7	20,4	605

Note:

The set value for the torque wrench is dependant on insertion dimension "S".

The operating manual provided with your torque wrench contains the requisite information and calculation formulae.





Recommendations



No. 771Md, page 50



No. 250Md, page 58



Subject to technical alterations.



Pin wrenches

No. 758

Adjustable pin wrench

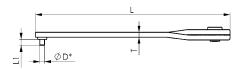
Size 7-40 with riveted pins, from size 11-60 with pins electrically welded. Special steel, **blued**.



Order	А	dia. D*	L1	L	Т	Weight
no.						[g]
40477	7 - 40	1,5	2	115	3	40
40485	7 - 40	2,0	2,5	115	3	40
40493	7 - 40	2,5	3	115	3	40
40618	11 - 60	3	4	160	4	140
40626	11 - 60	4	5	160	4	140
40634	11 - 60	5	6	160	4	140
40758	14 -100	5	6	215	6	300
40766	14 -100	6	7	215	6	300
40774	14 -100	8	8	215	6	300
40899	22 -125	8	8	260	6	500
40907	22 -125	10	10	260	6	500
40915	22 -125	12	12	260	6	500

^{*} Pin diameter = nominal diameter -0.1mm (tolerance class h12).





Recommendations







No. 758S, page 52

No. 758CC, page 52

No. 776D, page 49

No. 758NI

Adjustable pin wrench stainless steel

with electrically welded pins.

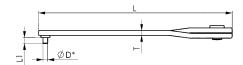






Order	А	dia. D*	L1	L	Т	Weight
no.						[9]
50500	11 - 60	3	4	162	4	115
50526	11 - 60	4	5	162	4	115

^{*} Pin diameter = nominal diameter -0.1 mm (tolerance class h12)



Recommendations



No. 758S, page 52

page 52





No. 758S

Adjustable pin wrench set

with replaceable, hardened pin in two-component box, black-orange. Keys: Special steel, **zinc-plated**.

Order	A	Pin dia.	Box L x W x H	Weight
no.				[g]
50427	8-100	1.5, 2, 2.5, 3, 4	165 x 87 x 36	335

Application:

Ideal for mechanics, maintenance and service technicians, at the workbench and for do-it-yourselfers.

Advantage:

The adjustable face spanner set replaces 5 individual key sizes. The exchangeable pins (2 per size) are clearly stored in 2 separate boxes. The robust 2-component box protects the keys and the pins, and everything is always accessible.



Recommendations





No. 764Md, page 54

DIN 3116, page 56

No. 758CC

Adjustable pin wrench, cranked

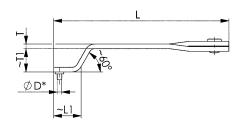
with electrically welded pins. Special steel, hardened and **blued**.

Order	Α	dia. D*	L	L1	Т	T1	Weight
no.							[g]
50914	11-60	3	153	24	4	20	120
50922	11-60	4	153	24	4	20	120
50930	14-90	5	205	31	6	27	310
50948	14-90	6	205	31	6	27	310

^{*} Pin diameter = nominal diameter -0.1mm (tolerance class h12).







Recommendations



DIN 3116C, page 56





No. 764

Hinged pin wrench

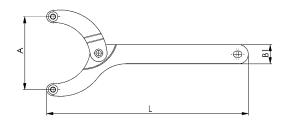
With electrically welded pins. With mounting hole. Special steel, tempered in black oxide finish.

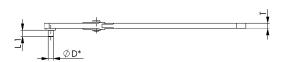
Rounded edges for better handling.



Order	А	dia. D*	B1	L	L1	Т	Weight
no.							[g]
41038	18- 40	3	15	150	4	5	100
41046	18- 40	4	15	150	5	5	100
41053	40- 80	4	21	220	5	6	265
41061	40- 80	5	21	220	6	6	265
41079	40- 80	6	21	220	7	6	265
41087	80-125	6	28	295	7	8	650
41095	80-125	7	28	295	7,5	8	650
41103	80-125	8	28	295	8	8	650
41111	125-200	8	38	405	8	10	1590
41129	125-200	10	38	405	10	10	1590

^{*} Pin diameter = nominal diameter -0.1 mm (tolerance class h12)





Recommendations



No. 758S, page 52

No. 764CC

Hinged pin wrench, offset

Replaceable, hardened pins (version AZ). Special steel, hardened and **blued**

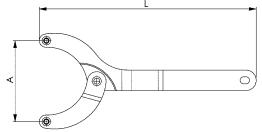


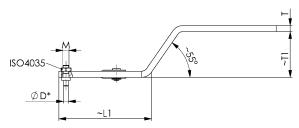
Order	Α	dia. D*	Suitable for 764AZ4 ØD*	М	L	L1	Т	T1	Weight
no.									[g]
51011	18 - 40	-	3 + 4	M4	158	57	5	33	110
51029	40 - 80	-	4+5+6+7+8	M6	215	92	6	45	280
51037	80 - 125	-	4+5+6+7+8	M6	290	130	8	63	680
51052	18 - 40	3	-	M4	158	57	5	33	114
51060	18 - 40	4	-	M4	158	57	5	33	114
51078	40 - 80	4	-	M6	215	92	6	45	290
51086	40 - 80	5	-	M6	215	92	6	45	290
51094	40 - 80	6	-	M6	215	92	6	45	295
51102	80 - 125	6	=	M6	290	130	8	63	695
51110	80 - 125	8	-	M6	290	130	8	63	700

^{*} Pin diameter = nominal diameter -0.1 mm (tolerance class h12)

Note:

Ideal accessory for sizes 40 - 80 and 80 - 125: assortment box with loose pins (no. 764ZB-M6)





Recommendations







No. 764ZB-M6, page 55

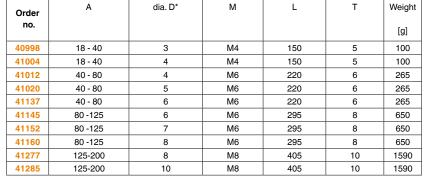
Pin wrenches



No. 764AZ

Hinged pin wrench

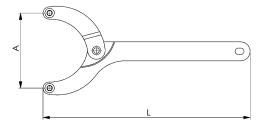
with replaceable, hardened pins (version AZ), fully assembled. With hole for hanging up. Special steel, hardened and **blued**.



^{*} Pin diameter = nominal diameter -0,1 mm (tolerance class h12)

Note:

Ideal accessory for sizes 40 - 80 and 80 - 125: assortment box with loose pins (no. 764ZB-M6)





Recommendations





No. 764Md, page 54

No. 764ZB-M6, page 55

No. 764Md

Hinged pin wrench with torque wrench socket

Replaceable, hardened pins (version AZ). Special steel, hardened and **blued**. Drive: square socket

Ord		Α	Drive SW	dia. D*	Suitable for 764AZ4 ØD*	М	L	s	Т	T1	Weight [g]
500	96	18-40	1/2	-	3 + 4	M4	120	100	5	16,0	150
501	04	40-80	3/4	-	4+5+6+7+8	M6	180	150	6	20,5	440
501	12	80-125	3/4	-	4+5+6+7+8	M6	230	200	8	20,5	750
501	46	18-40	1/2	4	-	M4	120	100	5	16,0	155
501	61	40-80	3/4	5	-	M6	180	150	6	20,5	450
501	79	40-80	3/4	6	-	M6	180	150	6	20,5	455
501	87	80-125	3/4	6	-	M6	230	200	8	20,5	765
501	95	80-125	3/4	8	-	M6	230	200	8	20,5	770

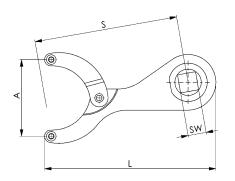
^{*} Pin diameter = nominal diameter -0,1 mm (tolerance class h12)

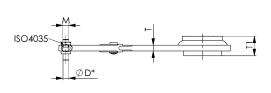
Note:

The set value for the torque wrench is dependant on insertion dimension "S". The operating manual provided with your torque wrench contains the requisite information and calculation formulae.

Ideal accessory for sizes 40 - 80 and 80 - 125: assortment box with loose pins (no. 764ZB-M6)









No. 764ZB-M6

Assortment box with loose pins

For flexible socket wrench no. 764AZ and 764Md 2 pins each per size, incl. nuts in a clearly arranged assortment box.

Loose pin no. 764AZ4: special steel, hardened and blued.

Assortment box: transparent, reclosable

66 A6 66	

Order	Pin dia.	Nut (DIN439)	Usage 764AZ/764Md/764CC	Box L x W x H	Weight
no.					[g]
50666	4-5-6-7-8	10 x M6	40-80 / 80-125	90 x 65 x 20	95

^{*} Pin diameter = nominal diameter -0.1 mm; tolerance class h12.

Application:

Ideal for maintenance and service technicians, at the workbench and for do-it-yourselfers.









No. 764AZ4

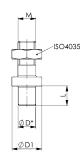
Loose pin with nut

for nos. 764AZ, 764CC and 764Md pin wrenches with replaceable pins. Special steel, hardened and **blued**.



Order	dia. D*	dia. D1	L	М	Usage 764AZ/764Md/764CC	Weight
no.						[g]
47795	3	5,5	4,0	M 4	18-40	2
47803	4	7,0	5,0	M 4	18-40	2
50328	4	8,5	4,5	M 6	40-80 / 80-125	3
47787	5	8,5	5,5	M 6	40-80 / 80-125	5
47845	6	10,0	6,5	M 6	40-80 / 80-125	7
47852	7	11,0	7,0	M 6	40-80 / 80-125	8
47860	8	12,0	7,5	M 6	40-80 / 80-125	9
47878	8	12,0	7,5	M 8	125-200	14
47886	10	15,0	9,5	M 8	125-200	19

^{*} Pin diameter = nominal diameter -0.1 mm (tolerance class h12)





Wrench for 2 hole nuts

DIN 3116

Wrench for 2 hole nuts

Special steel, **zinc-plated**. With electrically welded pins.



Order	Form	А	dia. D	L	L1	Т	T1	Weight
110.								[g]
50997	Α	30	4	164	5	4	-	85
44685	Α	35	5	180	6	5	-	120
44669	С	35	5 *	200	6	5	50	200

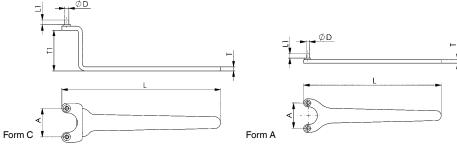
^{*} Size not included in DIN, dimensions similar to DIN

Application:

Size 35 for flange nut DIN 44716-D of angle grinder DIN 44706 for clamping grinding and cutting-off wheels.

Note:

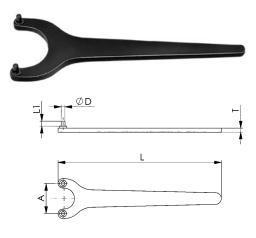
* Pin diameter = nominal diameter -0.1 mm (tolerance class h12)



DIN 3116A

Wrench for 2 hole nuts

Special steel, **blued**. With electrically welded pins.



Order	Form	Α	dia. D	L	L1	Т	Weight
no.							[g]
44453	Α	13	2,5	90	3	3	27
44461	Α	15	3	90	3,5 *	3	27
44479	Α	20 *	3	122	4	4	50
44628	Α	20	4	122	5	4	50
44636	Α	25	3	137	4	4	65
44487	Α	25 *	4	137	5	4	65
44495	Α	30	4	164	5	4	85
44503	Α	35 *	4	180	5	5	120
44644	Α	35	5	180	6	5	120
44511	Α	40	4	167	5	5	120
44529	Α	45	4	187	5	5	145
44537	Α	50	5	198	6	5	175
44545	Α	60	5	213	6	6	220
44552	Α	75	6	243	7	6	330
44560	Α	90	7	270	7,5	6	410

^{*} Size not included in DIN, dimensions similar to DIN

Application:

Sizes 13 and 15 for M8 and M10 two-hole nuts according to DIN 547. Size 35 x 5 (order no. 44644) for flange nuts of angle grinders.

Note:

ØD Pin diameter = nominal dimension -0.1 mm; tolerance class h12 size 13 and 15 with riveted pins, without recess between the pins.

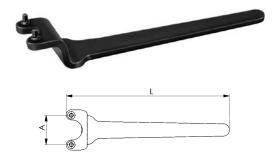
On request:

Zinc-plated on request.

DIN 3116C

Wrench for 2 hole nuts

Special steel, **blued**. With electrically welded pins.



	Order	Form	А	dia. D	L	L1	Т	T1	Weight
	no.								[g]
Γ	44651	С	18	3	140	4	4	15	95

Application:

This wrench is used for adjusting timing belt tensioners (AUDI, VW).

Note:

* Pin diameter = nominal diameter -0.1 mm (tolerance class h12)





No. 250

Collet chuck key

For clamp nuts (ER) in accordance with DIN ISO 15488 (previously DIN6499).
Special steel, hardened and **zinc-plated**. With mounting hole.

Order no.	Size (DIN ISO 15488)	DIN ISO 15488 Nut thread	D	L	Т	Weight [g]
52233	16	M22 x 1,5	32	163	4	125
52241	20	M25 x 1,5	35	183	5	190
52258	25	M32 x 1,5	42	203	6	255
52266	32	M40 x 1,5	50	253	6	359
52274	40	M50 x 1,5	63	285	6	480
52290	50	(M64 x 2,0)	78	350	7	810

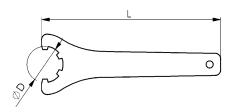
Note:

These keys are available as article 250Md with a 1/2"- square socket for use with a torque wrench.

On request:

Bulk prices possible.







Recommendations



No. 250K, page 60





No. 250Md

Key for collet chuck with torque wrench socket

For clamp nuts (ER) in accordance with DIN ISO 15488 (previously DIN6499).

Drive 1/2" square socket with ball-engagement groove. Special steel, hardened and zinc-plated.

	100
5	

Order	Size (DIN ISO 15488)	DIN ISO 15488 Nut thread	D	L	S	SW	Т	T1	Weight
no.						[inch]			[g]
52316	16	M22 x 1,5	32	69	45	1/2	5	16	140
52308	25	M32 x 1,5	42	85	60	1/2	6	16	200
52324	32	M40 x 1,5	50	85	60	1/2	6	16	215
52340	40	M50 x 1,5	63	85	60	1/2	6	16	220

Advantage:

Controlled tightening prevents damage to spindle changing tools on a machine.

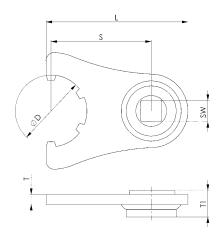
Note

The set value for the torque wrench is dependant on insertion dimension "S".

The operating manual provided with your torque wrench contains the requisite information and calculation formulae.

On request:

Other sizes available.



Recommendations



No. 771Md, page 50

No. 902Md-25

Open-ended spanner with torque wrench socket

for clamping nuts. Drive 1/2" square socket with ball-engagement groove. Special steel, hardened and zinc-plated.

Order	SW	L	S	SW1	Т	T1	Weight
no.				[inch]			[g]
52506	25	78	45	1/2	6	16	170

Advantage:

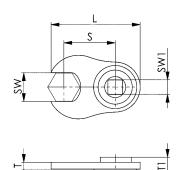
Controlled tightening prevents damage to spindle changing tools on a machine.

Note:

The set value for the torque wrench is dependant on insertion dimension "S".

The operating manual provided with your torque wrench contains the requisite information and calculation formulae.







DIN 317

Drill drift

to DIN 228. Special steel, hardened and blued.

Order	Size	for tapers Morse	for tapers Metric	BxT	L	Weight
no.						[g]
40147	0	0	4+6	12x 3	90	14
40154	1	1+2	-	20x 5	140	70
40162	3	3	-	25x 7	190	150
40170	4	4	-	30x10	225	310
40188	5	5+6	-	35x15	265	650





Recommendations





No. 250, page 57 DIN 6368, page 61

No. 318

Drill drift, semi-automatic for morse tapers

Special steel, hardened and **blued**. Grip: powder-coated, red. With finger protection!!

Order no.	Size	for tapers Morse	Length [mm]	Weight [g]
40220	1-3	1 - 3	330	370
40238	4 - 6	4 - 6	380	530

Advantage:

- One-hand operation
- Pressure on the lever moves a gear rack between two opposing wedges (the other hand holds the tool to prevent it falling).
- Releasing tools using the **semi-automatic drift** helps prevent spindle damage.



Recommendations







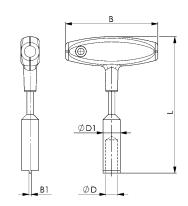
No. 960

Socket wrench for coolant tubes HSK-A

(Tapered hollow shaft in accordance with DIN 69893) Blade: special steel, hardened and **chrome-plated**. Handle: homogeneous, impact-resistant plastic (cadmium-free),

Order	Size = HSK-A	В	B1	D	D1	L	Weight
no.							[g]
47894	32	80	1,4	6,1	8,5	115	50
47902	40	80	1,9	8,1	10,5	115	60
47910	50	80	1,9	10,1	14,5	115	75
47928	63	100	2,4	12,2	16,5	133	125
47936	80	100	2,4	14,2	18,5	133	135
47944	100	100	2,9	16,2	22,0	133	165





Recommendations



DIN 6368, page 61



DIN 894, page 66

No. 250K

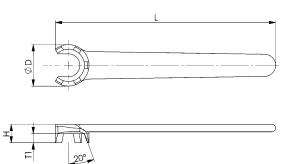
Collet chuck key (Mini)

for clamping nuts (ER).

Hardened tempered steel, in black oxide finish.

Order	Size	for nuts-Ø	for nuts	D	Н	L	T1	Weight
no.								[g]
52407	ER 8-M	12	M10 x 0,75	13	7,0	75	3,0	14
52415	ER 11-M	16	M13 x 0,75	17	9,5	95	4,5	30
52423	ER 16-M	22	M19 x 1,0	23	10,0	115	5,0	50
52431	ER 20-M	28	M24 x 1,0	29	10,5	130	5,5	61
52449	ER 25-M	35	M30 x 1,0	35	11,0	143	6,0	78





Recommendations



No. 250, page 57



DIN 6368

Wrench for milling arbor screws

for tightening milling arbor screws to DIN 6367. Special steel, hardened and **blued**.

Order	Size	for DIN 6367	B1	D1	Н	L	Weight
no.							[g]
44727	13	M 6	6,1	18	16	160	75
44735	16	M 8	8,1	22	20	180	110
44743	22	M10	10,1	28	25	200	200
44750	27	M12	12,1	35	32	225	400
44768	32	M16	16,1	42	36	250	570
44776	40	M20	20,2	52	40	280	800
44784	50	M24	24,2	63	45	315	1100
44792	60	M30	28,2	76	50	355	1750

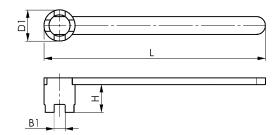
The size given here is the diameter of the mandrel on the milling arbor.



Recommendations



DIN 894, page 66 No. 318, page 59



DIN 6367

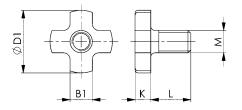
Milling arbor screws for the mandrel on the milling arbor

for use with the wrench for milling arbor screws to DIN 6368. Tempered to strength class 10.9

Order	Size	М	B1	D1	К	L	Weight
no.							[g]
557104	16	M8	8	20	6	16	17
557105	22	M10	10	28	7	18	35
557107	27	M12	12	35	8	22	60
557111	32	M16	16	42	9	26	110
557112	40	M20	20	52	10	30	190

The size given here is the diameter of the mandrel on the milling arbor.





No. 6367

Milling arbor screws for the mandrel on the milling arbor with hexagon socket

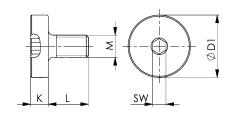
Tempered to strength class 10.9

Order	Size	М	D1	К	L	SW	Weight
no.							[g]
557113	16	M8	20	7	16	5	23
557114	22	M10	28	8	18	6	50
557115	27	M12	35	9	22	8	85
557116	32	M16	42	10	26	10	145
557117	40	M20	52	11	30	12	250

The size given here is the diameter of the mandrel on the milling arbor.









Socket spanners

DIN 22417A

Triangular socket spanner

Steel. Body and tommy bar **zinc-plated**.

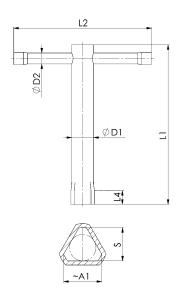


Order	Size	L1 x D1	L2 x D2	L4	A1	S	Weight
no.							[g]
44354	M 4	90x 9	50x 4	4	7,7	6,80	20
44362	M 5	100x12	65x 6	5	9,4	8,30	30
44370	M 6	115x14	80x 6	6	11,4	10,05	60
44388	M 8	125x16	100x 8	8	13,7	12,05	80
44396	M10	140x20	125x 8	10	17,1	15,05	160
44404	M12	160x20	160x10	12	18,9	16,55	240
44412	M16	180x25	200x12	16	23,5	20,55	400

The size refers to the screw diameter.

Application:

These keys are intended for triangular screws and triangular nuts (previously: DIN 22424 and 22425). The size M12 is suitable for locking and unlocking Euro locking posts made of steel or aluminium.




Recommendations



DIN 905

Screwdriver for square drive bolts

Special steel, body and tommy bar hardened and **blued**. Tommy bar pressed in.



	Order	SW	D1	D2	D3	L1	L2	L3	L4	Weight
	no.									[g]
ĺ	41988	(4)	12,0	6,0	6	60	160	20	9	70
	41996	5	12,0	6,0	8	60	160	20	11	70
ĺ	42002	6	12,0	6,0	10	80	160	22	12	80
	42010	(7)	14,6	6,0	12	80	160	26	15	115
	42028	8	16,0	9,0	14	80	180	26	15	180
	42036	9	16,0	9,0	14	80	180	26	17	180
	42044	10	20,0	11,0	18	100	200	30	18	320
	42051	11	20,0	11,0	18	100	200	30	20	320
	42069	12	24,0	12,0	20	100	250	38	21	450
	42077	13	24,0	12,0	20	100	250	38	22	
	42085	14	28,0	14,6	22	120	11			

25

28

160

200

200

() DIN extended

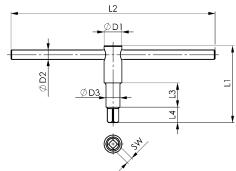
19

22

42093

42101

42119



34,0

36,0

42,0

16,0

16,0

20,0









Socket spanners

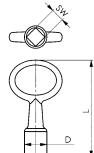
DIN 7417

Square socket key

Die-cast zinc.

Order	SW	U	L	Weig
no.				[g]
56002	6	11	55	18
56010	7	13	52	20
56028	8	14	58	24
56044	10	18*	68	40







No. 914Q

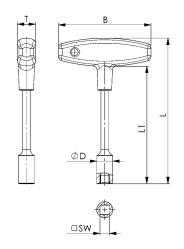
Square socket spanner with T-grip

Blade: CHROME-VANADIUM, hardened and matt chromium-plated.

Handle: homogeneous, impact-resistant plastic (cadmium-free), red.

Order no.	SW	L1	В	D	L	Weight [g]
44115	8	125	100	16	155	140
44123	10	125	100	17	155	150
44120	10	120	100	.,	100	100





Recommendations



DIN 317, page 59

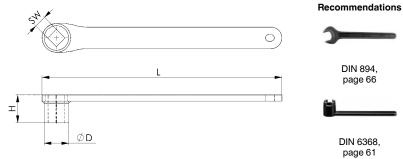
No. 248

Square ring spanner

Special steel, hardened and **blued**. Continuous square socket.



Order	SW	D	н	L	Weight
no.					[g]
40022	8	17	20,0	160	85
40030	10	21	22,5	195	165
40048	12	24	26,5	235	275
40105	13	26	27,5	250	300
40055	14	27	30,5	270	420
40063	17	30	37,0	315	530
40071	19	35	41,0	345	715
40089	22	39	46,0	385	900
40097	24	43	49,0	415	975





Socket spanners

No. 248, page 64

DIN 904 D1 SW D2 L1 L2 L4 Weight Order Square socket spanner no. [g] Special steel, body and tommy bar hardened and **blued**. 12.0 6,0 Tommy bar pressed in. 12,0 6,0 12,0 6,0 14.6 6,0 16,0 9,0 18.0 9,0 20,0 11,0 24,0 12,0 24.0 12,0 28,0 14,6 34.0 16.0 36,0 16,0 42,0 18,0 24* 45,0 20,0 * Contrary to DIN, shaft is not bored. Recommendations

Ø D2



ØD1

DIN 904L Weight SW D2 L1 L2 L4 D1 Order Square socket spanner no. [g] long version. Special steel, body and tommy bar hardened and 6.0 blued. Tommy bar pressed in. 6,0 9,0 9,0 11,0 12.0 12,0 14,6 17' 16,0 19* 16,0 * Contrary to DIN, shaft is not bored. Recommendations L2 Ø D2 No. 714T-6D, ØD1 page 66



Open-ended spanner

DIN 894

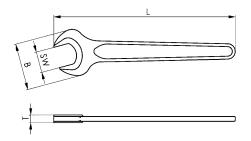
Open-ended spanner, single-ended

Special steel forging, jaws machined, angle of jaws $15^{\circ},\,$ hardened and phosphated.



Order no.	SW	Thread metric	В	L	Т	Packaging unit	Weight [g]
53579	8	5	19	100	4	10	15
53595	10	6	22	105	5	10	22
53611	12	-	26	125	5	10	31
53629	13	8	29	130	5	10	37
53645	17	10*	36	160	6	10	81
53520	18	12	39	160	7	10	89
53652	19	12*	40	175	7	10	98
53660	22	14*	46	195	8	10	139
53678	24	16	50	215	9	10	165
53686	27	18	56	235	10	10	210
53694	30	20	62	260	11	10	290
53702	32	22*	67	275	12	10	333
53710	36	24	74	300	13	10	500

^{*} Size not according to DIN ISO 272.



No. 714

Open-ended spanners, double-ended, thin version

CHROME-VANADIUM, hardened and **nickel-plated**. Jaws machined to ISO 691-1.

Order	SW	L	Т	Weight
no.				[g]
51326	3x 3,5	120	1,5	8
51342	4x 4,5	120	1,5	8
51367	5x 5,5	120	1,5	8
51383	6x 6,5	120	1,5	8
51391	7x 8,0	125	2,0	18
51409	9x10,0	125	2,0	21



No. 714T-6D

Open-ended spanners, double-ended, thin version

in plastic tool roll, 6-piece set.

Order	Contents	Weight
no.		[g]
51524	3x3.5, 4x4.5, 5x5.5, 6x6.5, 7x8, 9x10	90





The table shows the across-flat (A/F) sizes of metric Withworth and BSP threads:

SW	3	3,2	3,5	4	4,5	5	5,5	6	6,5	7	8	9	10
Metric thread size [mm] (ISO 272)	1,2 1,4	1,6	1,8	2,0	2,3	2,5	3,0	3,5	-	4,0	5,0	-	6,0
Woodscrews [mm] (DIN 571)	-	-	-	-	-	-	-	-	-	4,0	5,0	-	6,0
Sheetscrews [mm] (ISO 1479, DIN 6928)	-	2,2	-	2,9	-	-	3,5 3,9	-	3,5 3,9	4,2	4,8 5,5	-	6,3



Coupling wrench for fire hydrant couplings

DIN 14822

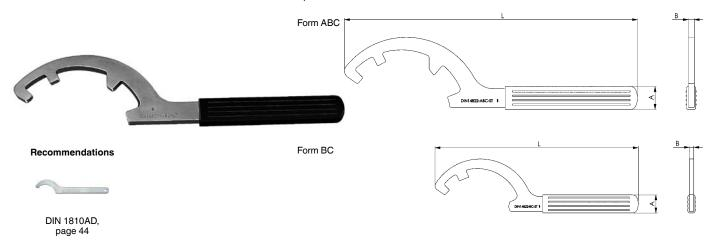
Coupling wrench for fire hydrant couplings

Case-hardened steel, **zinc-plated**. All sharp edges broken. Grip with cold protection. Stamped DIN 14822-ABC (or BC).

	Order no.	Form	Lug spacing	for Storz	L	А	В	Weight [g]
	45344	ABC	66-133	52-75-110	400	25	8	685
ſ	45336	BC	66-89	52-65-75	280	20	6	290

On request:

Special versions to old standard.

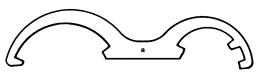


No. 14822

Special-Coupling wrench for fire hydrant couplings

On request, we can supply special versions.





Form ABC



Form BC



Form C





Subject to technical alterations.





THE MANUFACTURE OF SPECIAL HANDTOOLS TO CUSTOMERS' INDIVIDUAL REQUIREMENTS IS AN AMF SPECIALITY.

Special screwdrivers and spanners (tools for screws) can be conceived and designed and made economically from existing tools based on the extensive AMF product offering. They are then modified according to your wishes. A drawing or sketch plus the desired quantity are enough to start.

Project fabrications to your requirements in different forms and versions.

Top quality for a long working life.

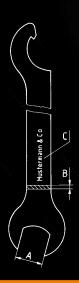
From the specialist for the specialist!

Please formulate your enquiry as precisely as possible.

A response will be sent to you as quickly as possible.

The information we need from you is shown in the following list:

-) DIN designation or drawing no.
- 2) Quantity.
- Across-flats size and angle of jaws (A).
- Material: special steel, CrV steel or stainless steel.
- 5) Execution of edges: punch-rounded, broken by buffing, edge ground etc.
- 6) Thickness of spanner (B).
- Strength requirements: hardened or unhardened.
- Surface finish: blued, nickel-plated or zinc-plated.
- 9) Marking (C): company name, size, description.
- For hook wrenches: hook form, pin diameter.
- 11) For pin spanners: pin spacing and diameter.
- 12) Delivery date.







No. 902

Open-ended spanner, single-ended

stamped from steel sheet. Material, thickness, strength properties and other details to your specification.



 	<u>></u>	5>	* *	Minimum order quantity
3/3,2/3,5/4 4,5/5 5,5/6 7/8 9/10 11/12 13/14 15/16/17	65 75 75 92 100 115 135	11 15 15 18 21 24 30 35	1 - 2 1 - 2 1 - 3 2 - 4 2 - 4 2 - 5 - 5 3 - 6 3 - 6	100
18/19/20 21/22/23 24/25/26 27/28 30/32/34	175 195 215 235 260	42 48 54 58 66	3 - 6 4 - 8 4 - 8 4 - 8 4 - 10	50
36/41	310	84	5 - 10	25
46/50 55	385 375	102 120	5 -10 5 -10	10 10
60 65 70	385 385 390	120 120 140	5 -10	10
75 80 85	410 420 445	150 158 172	5 -10	5
90 95 100	450 465 470	180 190 200	5 -10	5
105 110 115	500 500 510	200 210 225	6 -12	2
120 130 135	530 560 585	235 252 265	6 -12	2
145 150 155	595 620 620	280 280 300	7 -15	2
165 175 180	680 690 690	330 340 355	7 -15	2
185 190 200	700 730 740	360 360 380	7 -15	2

^{*} Optimum thickness range.

No. 685 Open-ended spanner, single-ended, short form



* Optimum thickness range.

 	<u>></u>	<u>†</u> 5>	*	Minimum order quantity
8/9	85	22	2 - 4	100
10/11/12	93	26	2 - 4	
13/14/15	98	30	2,5- 5	
16/17	100	37	2,5- 5	
18/19	100	40	2,5- 5	50
20/21/22/23/24	120	47	3 - 6	
25/26/27/28	130/180	55	3 - 6	
30/32	140	66	4 - 8	25
36	160	74	4 - 8	
41	170	84	5 -10	10
46	185	96	5 -10	
50	185	96	5 -10	
55	195	106	5 -10	
60	208	120	5 -10	
65 70 75 80 85 90 95 100	218 245 255 275 275 280 305 310 310	125 135 142 150 170 180 185 200 205	6 -12	5
110 115 120	330 216 355 235 7-15 360 235		7 -15	
130 135 145 150	370 385 420 500	250 250 280 315	10 -20	



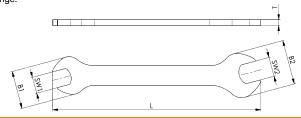
No. 658

Open-ended spanner, double-ended

Across-flat pairings to your specification

SW1 x SW2	L	B1	B2	T*	Minimum order quantity
3,2 x 4,0	60	8,0	10	1,5 - 2	50
4,0 x 5,0	75	9,5	11	1,5 - 2	
5,0 x 5,5	85	11,0	14	2 - 4	
5,5 x 7,0	100	14,0	18	2 - 4	50
8,0 x 9,0	110	18,0	20	2 - 4	
8,0 x 10,0	125	20,0	23	2,5 - 5	
11 x 13	140	25,5	30	3 - 6	50
13 x 16	160	29,0	34		50
16 x 18	175	34,0	38		25
18 x 21	220	38,0	45	4 - 8	25
21 x 24	225	45,0	50	4 - 8	
24 x 27	250	50,0	58	5 -10	
27 x 30	285	58,0	65	5 -10	25
30 x 34	305	65,0	70	5 -10	
36 x 41	330	74,0	84	6 - 12	





No. 3113

Combination wrench

Across-flat pairings to your specification

SW1 x SW2	L	T*	Minimum order quantity
3,2 x 4,0 4,0 x 5,0 5,0 x 5,5	90	1,5 - 2 1,5 - 2 2 - 4	50
5,5 x 7,0 7,0 x 8,0 8,0 x10,0	100 110 125	2 - 4 2 - 4 2 - 5	50 50 25
10 x 11 10 x 13 11 x 13	125	2 - 5	25
13 x 16 16 x 18	150	5-7	25

^{*} Optimum thickness range.

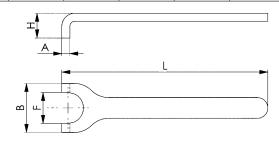


DIN 3115

Spanner for nuts with slotted face, form B

Schlit mutte größe	r-	А	В	F	н	L	Minimum order quantity
M 5 M 6 M 8	6	1,8 2,3 2,8	9,8 10,8 13,8	5,5 6,5 9,0	6,0 7,5 9,0	50 65 80	100
M 10 M 12 M 14	2	3,3 3,8 3,8	17,8 21,8 23,8	11 13 15	11 12 12	90 100 100	100
M 16 M 18 M 20	3	3,8 3,8 4,8	26,8 29,8 31,8	17 19 21	14 14 15	125 140 160	100 100 50







... BY ITEM NO.

Article no.	Page	Article no.	Page	Article no.	Page	Article no.	Page	Art
DIN 14822	67	No. 250	57	No. 775NI	48	No. 908-TT9	36	No
DIN 1810A	44	No. 250K	60	No. 775SC	46	No. 909EG7	28	No
DIN 1810AD	44	No. 250Md	58	No. 775SNI	46	No. 910	9	No
DIN 1810B	45	No. 2936DZ	31	No. 776C	49	No. 911BM10D	17	No
DIN 1810BD	45	No. 2936LDZ	31	No. 776D	49	No. 911BM7D	17	No
DIN 22417A	62	No. 318	59	No. 776Md	50	No. 911BZ7	34	No
DIN 3116	56	No. 6367	61	No. 776SC	47	No. 911G-BM10	30	No
DIN 3116A	56	No. 6911 BM7	21	No. 902Md-25	58	No. 911G-C	30	No
DIN 3116C	56	No. 714	66	No. 906	11	No. 911G-TM7	30	No
DIN 317	59	No. 714T-6D	66	No. 906F	9	No. 911-HM9C	19	No
DIN 6367	61	No. 758	51	No. 906GE	29	No. 911-HM9D	20	No
DIN 6368	61	No. 758CC	52	No. 906M	9	No. 911HZ 9D	32	No
DIN 6911D	21	No. 758NI	51	No. 906Q	11	No. 911L-BM8D	18	No
DIN 7417	64	No. 758S	52	No. 906Q-WM7	13	No. 911LG-BM8C	28	No
DIN 894	66	No. 764	53	No. 906Q-WM7L	13	No. 911LG-BM8D	28	No
DIN 904	65	No. 764AZ	54	No. 906-WM7	12	No. 911LG-C	22	No
DIN 904L	65	No. 764AZ4	55	No. 906-WM9	12	No. 911LG-D	22	No
DIN 905	62	No. 764CC	53	No. 907LE	37	No. 911LG-HK9D	25	
ISO 2936C	14	No. 764Md	54	No. 907Q	38	No. 911LG-HM9C	26	
ISO 2936D	15	No. 764ZB-M6	55	No. 907Q-WT7	38	No. 911LG-HM9D	26	
ISO 2936LC	14	No. 771	50	No. 907S	37	No. 911LG-HM9F	23	
ISO 2936LD	15	No. 771Md	50	No. 907SH	36	No. 911LG-HM9NI	27	
No. 14822	67	No. 775C	48	No. 908	35	No. 911LG-HZ13D	33	
No. 248	64	No. 775D	48	No. 908L-HT13C	40	No. 911LG-H100	24	

Article no.	Page
No. 911LG-H100F	24
No. 911LG-WM9	27
No. 911L-HM9C	19
No. 911L-HM9D	20
No. 911L-HZ 9D	32
No. 911L-TB9D	25
No. 911L-WM9	16
No. 911TM	18
No. 911TZ	34
No. 911-WM9	16
No. 914Q	64
No. 918-HT8C	40
No. 918-HT8F	39
No. 929MB-25	41
No. 929SB-33	41
No. 960	60
No. 966QGE	29

... BY ORDER NO.

Order no.	Page	Order no.	Page	Order no.	Page	Order no.	Page	Order no.	Page
400 22	64	41160	54	42218	11	42754	15	43786	14
40030	64	412 77	54	42234	11	42762	15	43794	14
40048	64	41285	54	42242	11	42770	15	438 02	14
40055	64	416 65	65	42259	11	42788	15, 31	43810	14
40063	64	41673	65	42283	12	42796	15, 31	43836	36
40071	64	41681	65	42291	12	428 95	15, 31	43851	18
40089	64	41699	65	423 41	27	429 03	15	43869	18
40097	64	417 07	65	42358	14	42911	15	43877	18
401 05	64	41715	65	42366	14	42937	15, 31	43893	34
40147	59	41723	65	42374	14	42945	15	439 01	34
40154	59	41731	65	42382	14	42952	15	43919	34
40162	59	41749	65	42390	14	42960	15, 31	440 08	9
40170	59	41756	65	424 08	14	42978	15	44065	16
40188	59	41764	65	42416	14	42986	15	44099	16
402 20	59	41772	65	42424	14	42994	15	441 15	64
40238	59	41780	65	42432	14	430 00	15	44123	64
40477	51	41798	65	42440	14	43018	15, 31	44156	32
40485	51	418 48	65	42457	14	43067	14	44164	32
40493	51	41855	65	42465	14	432 73	31	44180	33
406 18	51	41863	65	42473	14	43299	15, 31	443 54	62
40626	51	41871	65	42481	14	433 07	31	44362	62
40634	51	41889	65	42499	14	43323	31	44370	62
407 58	51	41897	65	425 07	14	43331	31	44388	62
40766	51	419 05	65	42515	14	43356	31	44396	62
40774	51	41913	65	42523	14	43364	31	444 04	62
408 99	51	41921	65	42531	14	43372	31	44412	62
409 07	51	41939	65	42549	14	434 06	31	44453	56
40915	51	41988	62	42556	14	43422	31	44461	56
40998	54	41996	62	42564	14	43448	31	44479	56
410 04	54	420 02	62	42572	14	43471	31	44487	56
41012	54	42010	62	42580	14	435 39	31	44495	56
41020	54	42028	62	426 06	13	43547	31	445 03	56
41038	53	42036	62	42614	15	43562	31	44511	56
41046	53	42044	62	42630	15	43588	31	44529	56
41053	53	42051	62	42648	15, 31	43596	15, 31	44537	56
41061	53	42069	62	42655	15	436 04	31	44545	56
41079	53	42077	62	42663	15	43612	31	44552	56
41087	53	42085	62	42671	15, 31	43638	31	44560	56
41095	53	42093	62	42689	15	437 03	14	446 28	56
41103	53	421 01	62	42697	15	43711	14	44636	56
41111	53	42119	62	427 05	15, 31	43729	14	44644	56
41129	53	42168	11	42713	15, 31	43737	14	44651	56
41137	54	42184	11	42721	15	43745	14	44669	56
41145	54	42192	11	42739	15	43752	14	44685	56
41152	54	422 00	11	42747	15	43760	14	447 27	61



... BY ORDER NO.

Order no.	Page	Order no.	Page	Order no.	Page	Order no.	Page	Order no.	Page
44735	61	46490	30	47944	60	52258	57	54841	44
44743	61	465 16	30	482 64	41	52266	57	54874	45
44750	61	46524	26	48280	41	52274	57	54882	45
44768	61	46532	30	489 00	40	52290	57	54890	45
44776	61	46540	35	48918	39	523 08	58	549 08	45
44784	61	46557	30	497 00	27	52316	58	54916	45
44792	61	46565	35	500 96	54	52324	58	54924	45
448 00	9	46573	30	501 04	54	52340	58	54932	45
44826	17	46581	35	50112	54	524 07	60	54940	45
44842	34	46599	30	50146	54	52415	60	54957	45
44867	21	466 07	35	50161	54	52423	60	54965	45
44875	9	46615	35	50179	54	52431	60	54973	45
449 58	11	46623	35	50187	54	52449	60	54981	45
44966	11	46631	35	50195	54	525 06	58	54999	45
44974	11	46649	35	503 28	55	527 53	50	550 04	45
44982	11	46656	35	504 27	52	52761	50	55012	45
44990	11	46664	35	505 00	51	530 58	49	55020	45
450 05	11	46672	35	50526	51	53066	49	55038	45
45013	11	46680	35	506 66	55	53074	49	55046	45
		46698			52				
45021 45039	11	46698 46706	35 35	509 14 50922		53082	49 49	55053 55061	45 45
45039 45047	11				52	53090			45 45
45047	11	46722	38	50930	52	531 08	49	55079	45
45054	11	46730	37	50948	52	53116	49	551 03	44
45062	11	46748	37	50997	56	53124	49	55111	44
45070	11	46755	37	51011	53	53132	49	55129	44
45096	11	46763	37	51029	53	53140	49	55137	44
453 36	67	46771	37	51037	53	53157	49	55152	44
45344	67	46789	20	51052	53	53165	49	55160	44
45369	40	46797	20	51060	53	53173	49	55178	44
45377	21	468 05	26	51078	53	53181	49	55186	44
45385	21	46847	36	51086	53	53199	49	552 02	44
45393	21	46854	36	51094	53	535 20	66	55210	44
454 01	21	46862	36	511 02	53	53579	66	55236	44
45419	21	46870	36	51110	53	53595	66	55251	44
45427	21	46888	36	512 01	50	53611	66	55269	44
45435	21	46896	36	51219	50	53629	66	55277	44
45443	21	469 87	36	51227	50	53645	66	55285	44
45450	21	470 01	23	513 26	66	53652	66	554 00	45
456 41	28	471 00	24	51342	66	53660	66	55418	45
45666	9	47175	24	51367	66	53678	66	55426	45
457 57	29	472 09	22	51383	66	53686	66	55434	45
45765	29	47217	22	51391	66	53694	66	55442	45
45773	29	47225	22	514 09	66	537 02	66	55459	45
45781	29	47233	22	515 16	50	53710	66	55467	45
458 23	22	47241	22	51524	66	543 87	44	55475	45
45831	22	47258	22	51532	50	544 03	44	55483	45
45849	22	47266	22	51557	50	54429	44	55491	45
45856	22	47274	22	516 49	48	54445	44	555 046	25
45864	22	47274	22	51656	48	5444 5 545 85	44	55509	45
	22		22						
45872		47290		51664	48	54593	44	55517	45 45
45880	22	474 07	37	51672	48	546 01	44	55525	45 45
45898	22	47415	37	51680	48	54619	44	55533	45
459 06	38	47423	37	517 30	48	54627	44	55541	45
45914	38	47431	37	51748	48	54635	44	55558	45
45922	38	47449	37	51755	48	54643	44	557 065	50
45930	38	47456	37	51763	48	54650	44	557104	61
45948	38	476 13	29	51771	48	54668	44	557105	61
45955	38	47621	29	518 21	47	54676	44	557107	61
45963	38	47639	29	51839	47	54684	44	557111	61
45989	38	47670	29	51854	47	54692	44	557112	61
460 03	18	477 87	55	51862	47	547 00	44	557113	61
46011	28	47795	55	51870	47	54718	44	557114	61
46029	38	478 03	55	51888	47	54726	44	557115	61
46037	17	47845	55	51896	47	54734	44	557116	61
46052	30	47852	55	519 04	47	54742	44	557117	61
46060	22	47860	55	51912	47	54759	44	560 02	64
46078	28	47878	55	521 83	48	54767	44	56010	64
46086	22	47886	55	52191	48	54775	44	56028	64
461 02	30	47894	60	52191 522 09	48	54775	44	56044	64
	1								
46185	36	479 02	60	52217	48	54791	44	565 653	50
464 58	30	47910	60	52225	48	548 09	44	565654	25
46466	30	47928	60	52233	57	54817	44	566 97	46
46474	30	47936	60	52241	57	54825	44	567 05	46




... BY ORDER NO.

Order no.	Page	Order no.	Page
56713	46	568031	11
56721	46	568032	11
56739	46	568033	11
56796	46	568034	13
568 025	11	56804	46
568026	11	56812	46
568027	11	56820	46
568028	11	56838	46
568029	11	894 25	19
568030	11	89433	19

Description	Pag
Α	
Adjustable hook wrench with nose	
Adjustable hook wrench with nose and torque wrench socket	
Adjustable pin wrench	
Adjustable pin wrench, cranked	
Adjustable pin wrench set	
Adjustable pin wrench stainless steel	
Assortment box with loose pins B	
Ball-ended hexagon key - Key box	28,
Ball-ended hexagon key - Key holder (metric)	
Ball-ended hexagon key - key holder, stainless steel	
Ball-ended hexagon key - Key wallet	
Ball-ended hexagon key - Workshop stand (mm)	
Ball-ended hexagon key (metric)	
Ball-ended hexagon key (metric) with ergonomic 2-component screwdriver grip	
Ball-ended hexagon key (mm), extra long version	
Ball-ended hexagon key 100° - key holder	
Ball-ended hexagon screwdriver TURBALL - key holder	
Ball-ended hexagon screwdriver with holding ball - key holder	
Ball-ended SCHRAUB-boy	
Ball-ended TORX hexagon key	
Biketool	
Biketool Color	
С	
Collet chuck key	
Collet chuck key (Mini)	
COLOR ball-ended hexagon key - key holder	
COLOR ball-ended hexagon key 100° - key holder	
COLOR ball-ended TORX key - key holder	
Coupling wrench for fire hydrant couplings D	
Double hexagon key (metric) with ergonomic 2-component T-grip	
Drill drift	
Drill drift, semi-automatic for morse tapers H	
Hexagon key (metric) with pilot	
Hexagon keys (inch)	
Hexagon keys (inch), long version	
Hexagon keys (metric)	14,
Hexagon keys (metric) with screwdriver handle	
Hexagon keys (metric) with T-grip	
Hexagon keys (mm), extra long version	14,
Hinged hook wrench with nose, assembly version	
Hinged hook wrench with nose, assembly version, stainless steel	
Hinged hook wrench with nose, industrial version	
Hinged hook wrench with nose, industrial version, stainless steel	
Hinged hook wrench with pin and torque wrench socket	
Hinged hook wrench with pin, assembly version	
Hinged hook wrench with pin, industrial version	
Hinged pin wrench	53,
Hinged pin wrench, offset	00,
Hinged pin wrench with torque wrench socket	
Hook wrench with nose	
Hook wrench with pin	

Description Page K Key box (inch) 34 Key box (metric) 17, 18, 21 Key for collet chuck with torque wrench socket 58 Key holder, ball-ended (inch) 33 Key holder (metric) 19, 20 Key wallet (metric) 18 Key wallets (inch) 34 L L Loose pin with nut 55 Milling arbor screws for the mandrel on the milling arbor 61 Milling arbor screws for the mandrel on the milling arbor with hexagon socket 61 Mini-Bit-Set made of high quality tool steel 41 Open-ended spanner, single-ended 66 Open-ended spanner, single-ended, thin version 66 Open-ended spanners, double-ended, thin version 66 P Precision-Bit Set made of high quality tool steel 41 S SCHRAUB-boy (metric) 9 Screwdriver for square drive bolts 62 Scocket wrench for coolant tubes HSK-A 60 Special-Coupling wrench for fire hydrant couplings 67 Square socket key 64
Key box (inch) Key box (metric) 17, 18, 21 Key for collet chuck with torque wrench socket 58 Key holder, ball-ended (inch) 33 Key holder (inch) 32 Key holder (metric) 19, 20 Key wallet (metric) 18 Key wallets (inch) 10 L Loose pin with nut 55 M Milling arbor screws for the mandrel on the milling arbor Milling arbor screws for the mandrel on the milling arbor with hexagon socket Mini-Bit-Set made of high quality tool steel Open-ended spanner, single-ended Open-ended spanner with torque wrench socket Open-ended spanners, double-ended, thin version P Precision-Bit Set made of high quality tool steel SCHRAUB-boy (metric) 9 Screwdriver for square drive bolts Socket wrench for coolant tubes HSK-A Special-Coupling wrench for fire hydrant couplings Square socket key Square socket spanner Square socket spanner with T-grip TORX angled key 35
Key box (metric) 17, 18, 21 Key for collet chuck with torque wrench socket 58 Key holder, ball-ended (inch) 33 Key holder (inch) 32 Key wallet (metric) 19, 20 Key wallets (inch) 34 L L Loose pin with nut 55 M Milling arbor screws for the mandrel on the milling arbor 61 Milling arbor screws for the mandrel on the milling arbor with hexagon socket 61 Mini-Bit-Set made of high quality tool steel 41 O Open-ended spanner, single-ended 66 Open-ended spanner with torque wrench socket 58 Open-ended spanners, double-ended, thin version 66 P Precision-Bit Set made of high quality tool steel 41 S SCHRAUB-boy (metric) 9 Screwdriver for square drive bolts 62 Socket wrench for coolant tubes HSK-A 60 Special-Coupling wrench for fire hydrant couplings 67 Square ring spanner 64 Square socket key 64 Square socket spanner with T-grip <t< td=""></t<>
Key for collet chuck with torque wrench socket58Key holder, ball-ended (inch)33Key holder (inch)32Key holder (metric)19, 20Key wallet (metric)18Key wallets (inch)34LLLoose pin with nut55MMilling arbor screws for the mandrel on the milling arbor61Milling arbor screws for the mandrel on the milling arbor with hexagon socket61Mini-Bit-Set made of high quality tool steel41O0Open-ended spanner, single-ended66Open-ended spanner with torque wrench socket58Open-ended spanners, double-ended, thin version66PPPrecision-Bit Set made of high quality tool steel41SSCHRAUB-boy (metric)9Screwdriver for square drive bolts62Socket wrench for coolant tubes HSK-A60Special-Coupling wrench for fire hydrant couplings67Square ring spanner64Square socket key64Square socket spanner with T-grip64TORX angled key35
Key holder, ball-ended (inch)33Key holder (inch)32Key holder (metric)19, 20Key wallet (metric)18Key wallets (inch)34LLLoose pin with nut55MMilling arbor screws for the mandrel on the milling arbor61Milling arbor screws for the mandrel on the milling arbor with hexagon socket61Mini-Bit-Set made of high quality tool steel41OOpen-ended spanner, single-ended66Open-ended spanner with torque wrench socket58Open-ended spanners, double-ended, thin version66PPrecision-Bit Set made of high quality tool steel41SSCHRAUB-boy (metric)9Screwdriver for square drive bolts62Socket wrench for coolant tubes HSK-A60Special-Coupling wrench for fire hydrant couplings67Square ring spanner64Square socket key64Square socket spanner with T-grip64TORX angled key35
Key holder (inch)32Key holder (metric)19, 20Key wallet (metric)18Key wallets (inch)34LLLoose pin with nut55MMilling arbor screws for the mandrel on the milling arbor61Milling arbor screws for the mandrel on the milling arbor with hexagon socket61Mini-Bit-Set made of high quality tool steel41OOpen-ended spanner, single-ended66Open-ended spanner with torque wrench socket58Open-ended spanners, double-ended, thin version66PPrecision-Bit Set made of high quality tool steel41SSCHRAUB-boy (metric)9Screwdriver for square drive bolts62Socket wrench for coolant tubes HSK-A60Special-Coupling wrench for fire hydrant couplings67Square ring spanner64Square socket key64Square socket spanner with T-grip64TORX angled key35
Key holder (metric) 19, 20 Key wallet (metric) 18 Key wallets (inch) 34 L L Loose pin with nut 55 M Milling arbor screws for the mandrel on the milling arbor 61 Milling arbor screws for the mandrel on the milling arbor with hexagon socket 61 Mini-Bit-Set made of high quality tool steel 41 O Open-ended spanner, single-ended 66 Open-ended spanner with torque wrench socket 58 Open-ended spanners, double-ended, thin version 66 Precision-Bit Set made of high quality tool steel 41 S SCHRAUB-boy (metric) 9 Screwdriver for square drive bolts 62 Socket wrench for coolant tubes HSK-A 60 Special-Coupling wrench for fire hydrant couplings 67 Square ring spanner 64 Square socket key 64 Square socket spanner with T-grip 64 TORX angled key 35
Key wallet (metric) 18 Key wallets (inch) 34 L Loose pin with nut 55 M Milling arbor screws for the mandrel on the milling arbor 61 Milling arbor screws for the mandrel on the milling arbor with hexagon socket Mini-Bit-Set made of high quality tool steel 41 O Open-ended spanner, single-ended 66 Open-ended spanner with torque wrench socket 58 Open-ended spanners, double-ended, thin version P Precision-Bit Set made of high quality tool steel 41 S SCHRAUB-boy (metric) 9 Screwdriver for square drive bolts 62 Socket wrench for coolant tubes HSK-A 60 Special-Coupling wrench for fire hydrant couplings 67 Square ring spanner 64 Square socket key 64 Square socket spanner with T-grip 64 T TORX angled key 35
Key wallets (inch) L Loose pin with nut S55 M Milling arbor screws for the mandrel on the milling arbor Milling arbor screws for the mandrel on the milling arbor with hexagon socket Mini-Bit-Set made of high quality tool steel O Open-ended spanner, single-ended Open-ended spanner with torque wrench socket Open-ended spanners, double-ended, thin version P Precision-Bit Set made of high quality tool steel S SCHRAUB-boy (metric) Screwdriver for square drive bolts Socket wrench for coolant tubes HSK-A Special-Coupling wrench for fire hydrant couplings Square ring spanner Square socket key Square socket spanner with T-grip TORX angled key 35
Loose pin with nut 55 M Milling arbor screws for the mandrel on the milling arbor 61 Milling arbor screws for the mandrel on the milling arbor with hexagon 61 socket Mini-Bit-Set made of high quality tool steel 41 O Open-ended spanner, single-ended 66 Open-ended spanner with torque wrench socket 58 Open-ended spanners, double-ended, thin version 66 P Precision-Bit Set made of high quality tool steel 41 S SCHRAUB-boy (metric) 9 Screwdriver for square drive bolts 62 Socket wrench for coolant tubes HSK-A 60 Special-Coupling wrench for fire hydrant couplings 67 Square ring spanner 64 Square socket key 64 Square socket spanner with T-grip 64 T TORX angled key 35
Loose pin with nut Milling arbor screws for the mandrel on the milling arbor Milling arbor screws for the mandrel on the milling arbor with hexagon socket Mini-Bit-Set made of high quality tool steel Open-ended spanner, single-ended Open-ended spanner with torque wrench socket Open-ended spanners, double-ended, thin version Precision-Bit Set made of high quality tool steel S SCHRAUB-boy (metric) Screwdriver for square drive bolts Socket wrench for coolant tubes HSK-A Special-Coupling wrench for fire hydrant couplings Square ring spanner Square socket key Square socket spanner with T-grip TORX angled key Milling arbor willing arbor 61 62 63 64 65 65 65 66 67 67 67 67 67 68 67 67 67 67 67 67 67 67 67 67 67 67 67
Milling arbor screws for the mandrel on the milling arbor 61 Milling arbor screws for the mandrel on the milling arbor with hexagon 61 socket Mini-Bit-Set made of high quality tool steel 41 O Open-ended spanner, single-ended 66 Open-ended spanner with torque wrench socket 58 Open-ended spanners, double-ended, thin version 66 P Precision-Bit Set made of high quality tool steel 5 SCHRAUB-boy (metric) 9 Screwdriver for square drive bolts 62 Socket wrench for coolant tubes HSK-A 60 Special-Coupling wrench for fire hydrant couplings 67 Square ring spanner 64 Square socket key 64 Square socket spanner with T-grip 64 T TORX angled key 35
Milling arbor screws for the mandrel on the milling arbor Milling arbor screws for the mandrel on the milling arbor with hexagon socket Mini-Bit-Set made of high quality tool steel Open-ended spanner, single-ended Open-ended spanner with torque wrench socket Open-ended spanners, double-ended, thin version P Precision-Bit Set made of high quality tool steel S SCHRAUB-boy (metric) Screwdriver for square drive bolts Socket wrench for coolant tubes HSK-A Special-Coupling wrench for fire hydrant couplings Square ring spanner Square socket key Square socket spanner with T-grip TORX angled key 61 62 63 64 65 65 66 67 67 67 68 69 69 69 60 60 60 60 60 60 60
Milling arbor screws for the mandrel on the milling arbor with hexagon socket Mini-Bit-Set made of high quality tool steel Open-ended spanner, single-ended Open-ended spanner with torque wrench socket Open-ended spanners, double-ended, thin version P Precision-Bit Set made of high quality tool steel S SCHRAUB-boy (metric) 9 Screwdriver for square drive bolts Socket wrench for coolant tubes HSK-A Special-Coupling wrench for fire hydrant couplings Square ring spanner Square socket key Square socket spanner with T-grip TORX angled key 61 42 45 46 47 47 48 49 49 49 40 40 40 40 40 40 40
socket Mini-Bit-Set made of high quality tool steel Open-ended spanner, single-ended Open-ended spanner with torque wrench socket Open-ended spanners, double-ended, thin version P Precision-Bit Set made of high quality tool steel S SCHRAUB-boy (metric) Screwdriver for square drive bolts Socket wrench for coolant tubes HSK-A Special-Coupling wrench for fire hydrant couplings Square ring spanner Square socket key Square socket spanner with T-grip TORX angled key Square land spanner Square socket spanner with T-grip TORX angled key
Mini-Bit-Set made of high quality tool steel Open-ended spanner, single-ended Open-ended spanner with torque wrench socket Open-ended spanners, double-ended, thin version P Precision-Bit Set made of high quality tool steel S SCHRAUB-boy (metric) 9 Screwdriver for square drive bolts Socket wrench for coolant tubes HSK-A Special-Coupling wrench for fire hydrant couplings Square ring spanner Square socket key Square socket spanner with T-grip TORX angled key 66 66 67 68 68 69 69 60 60 60 60 60 60 60 60 60 60 60 60 60
Open-ended spanner, single-ended 66 Open-ended spanner with torque wrench socket 58 Open-ended spanners, double-ended, thin version 66 P Precision-Bit Set made of high quality tool steel 41 S SCHRAUB-boy (metric) 9 Screwdriver for square drive bolts 62 Socket wrench for coolant tubes HSK-A 60 Special-Coupling wrench for fire hydrant couplings 67 Square ring spanner 64 Square socket key 64 Square socket spanner with T-grip 64 T TORX angled key 35
Open-ended spanner with torque wrench socket Open-ended spanners, double-ended, thin version P Precision-Bit Set made of high quality tool steel S SCHRAUB-boy (metric) 9 Screwdriver for square drive bolts 62 Socket wrench for coolant tubes HSK-A 60 Special-Coupling wrench for fire hydrant couplings 67 Square ring spanner 64 Square socket key 64 Square socket spanner with T-grip 7 TORX angled key 58 Square rind spanner with T-grip 7 TORX angled key 58 Square socket spanner with T-grip 7 TORX angled key 58 Square socket spanner with T-grip 7 TORX angled key 58 Square socket spanner with T-grip 7 Square socket spanner with T-grip 7 TORX angled key 58 Square socket spanner with T-grip 7 Square socket spanner with T-grip 7 TORX angled key
Open-ended spanner with torque wrench socket Open-ended spanners, double-ended, thin version P Precision-Bit Set made of high quality tool steel S SCHRAUB-boy (metric) 9 Screwdriver for square drive bolts 62 Socket wrench for coolant tubes HSK-A Special-Coupling wrench for fire hydrant couplings 67 Square ring spanner 64 Square socket key 64 Square socket spanner with T-grip 7 TORX angled key 58 Square with T-grip 7 TORX angled key 56 Square socket 58 Square socket 58 Square socket 58 Square socket spanner with T-grip 7 TORX angled key 58 Square socket 58 Square socket 58 Square socket 58 Square socket spanner with T-grip 7 TORX angled key 58 Square socket spanner with T-grip 58 Square socket spanner with T-grip 7 TORX angled key
Open-ended spanners, double-ended, thin version Precision-Bit Set made of high quality tool steel SCHRAUB-boy (metric) 9 Screwdriver for square drive bolts 62 Socket wrench for coolant tubes HSK-A 60 Special-Coupling wrench for fire hydrant couplings 67 Square ring spanner 64 Square socket key 64 Square socket spanner with T-grip 7 TORX angled key 66 Special-Coupling wench for fire hydrant couplings 67 Square socket spanner 68 Square socket spanner 69 Square socket spanner with T-grip 7 TORX angled key
Precision-Bit Set made of high quality tool steel SCHRAUB-boy (metric) 9 Screwdriver for square drive bolts 62 Socket wrench for coolant tubes HSK-A 60 Special-Coupling wrench for fire hydrant couplings 67 Square ring spanner 64 Square socket key 64 Square socket spanner 65 Square socket spanner with T-grip 7 TORX angled key 35
SCHRAUB-boy (metric) 9 Screwdriver for square drive bolts 62 Socket wrench for coolant tubes HSK-A 60 Special-Coupling wrench for fire hydrant couplings 67 Square ring spanner 64 Square socket key 64 Square socket spanner 65 Square socket spanner with T-grip 64 T TORX angled key 35
S SCHRAUB-boy (metric) 9 Screwdriver for square drive bolts 62 Socket wrench for coolant tubes HSK-A 60 Special-Coupling wrench for fire hydrant couplings 67 Square ring spanner 64 Square socket key 64 Square socket spanner 65 Square socket spanner with T-grip 64 T TORX angled key
Screwdriver for square drive bolts 62 Socket wrench for coolant tubes HSK-A 60 Special-Coupling wrench for fire hydrant couplings 67 Square ring spanner 64 Square socket key 64 Square socket spanner 65 Square socket spanner with T-grip 64 T TORX angled key
Socket wrench for coolant tubes HSK-A 60 Special-Coupling wrench for fire hydrant couplings 67 Square ring spanner 64 Square socket key 64 Square socket spanner 65 Square socket spanner with T-grip 64 T TORX angled key 35
Special-Coupling wrench for fire hydrant couplings 67 Square ring spanner 64 Square socket key 64 Square socket spanner 65 Square socket spanner with T-grip 64 T TORX angled key 35
Square ring spanner 64 Square socket key 64 Square socket spanner 65 Square socket spanner with T-grip 64 T TORX angled key
Square socket key 64 Square socket spanner 65 Square socket spanner with T-grip 64 T TORX angled key 35
Square socket spanner 65 Square socket spanner with T-grip 64 T TORX angled key 35
Square socket spanner with T-grip 64 T TORX angled key 35
T TORX angled key 35
TORX angled key 35
TORX key holder 40
TORX key wallet 36
TORX key with ergonomic 2-component screwdriver grip 37
TORX key with small grip 37
TORX key with T-grip 38
TORX keys with flag-type grip 36
TORX workshop stand 38
Triangular socket spanner 62
W
Workshop stand 13
Workshop stand (metric) 12, 13, 16
Wrench for milling arbor screws 61
Wrench for 2 hole nuts 56







Terms of Sale, Delivery and Payment

These Terms of Payment apply for companies, legal entities governed by public law and public law special funds. Our goods and services are supplied exclusively on the basis of the following conditions. Any deviating purchasing conditions of the customer not expressly recognised by us will not become part of the contract through acceptance of the order. By placing the order and accepting the goods we deliver, the customer confirms its consent to our terms and conditions.

1. Offer and contractual conclusion

All our offers are always subject to change without notice unless otherwise explicitly agreed. Our delivery contracts are based on the latest version of our catalogue. Dimension and weight values, as well as illustrations, drawings and data, are non-binding and can be changed by us at any time. Therefore, deviations cannot be ruled out and do not justify any compensation claims against us.

Orders are considered accepted only when confirmed by us in writing. If, for organisational reasons, the customer does not receive a separate confirmation upon the delivery of goods, the invoice shall also be deemed the order confirmation.

2. Prices

The prices are in EURO, ex-works, excluding VAT, packing, freight, postage and insurance. Unless otherwise agreed, our list prices valid on the day of delivery shall apply. For orders below 50 EUR goods net, we must make a minimum quantity surcharge of a 20 EURO for cost reasons.

3. Tool costs

Unless any other agreements have been reached, the tools fabricated for the purpose of executing the order shall remain our property in all cases, even if we have invoiced a tool cost component separately

4 Payment

Unless otherwise stated on the invoice, the purchase price falls due for net payment within 30 days of the invoice date (without deduction of discount). Invoice amounts of below 50 EURO are due for payment immediately.

In case of payment default, we shall be entitled to charge default interest. The amount corresponds to our interest rate for current account credits at our main bank; the minimum however being 8 percentage points above the relevant base interest rate applied by the European Central Bank. Moreover, in case of default following written notice to the customer, we shall be entitled to cease to fulfil our obligations until payments are received.

5. No set-off

The customer can set-off only with legally confirmed or undisputed counterclaims.

6. Right of withdrawal in case of delayed acceptance or payment and insolvency

If the customer fails to accept the goods in due time, we shall be entitled to set a reasonable period of grace, after which we can dispose of the goods elsewhere and supply the customer on a reasonably longer term. Our rights to withdraw from the contract under the provisions of Section 326 BGB and demand damages for non-performance shall not be affected. If the customer fails to pay for the goods once payment is due, we shall be entitled, at the end of a reasonable period of grace we have set, to withdraw from the contract and demand the return of any goods already supplied. Section 323 BGB remains unaffected in all other cases.

If the customer applies for the opening of insolvency proceedings, we shall be entitled, prior to the ordering of security measures by the insolvency court, to withdraw from the contract and demand the immediate return of the goods.

7. Customer-specific fabrications/project fabrications (custom fabrications)

Customer-specific fabrications require binding information on design, quantity etc. in written form at the time of ordering. For manufacturing reasons, we reserve the right to supply up to 10% above or below the order quantity. Technical modifications or cancellations are subject to any costs incurred. The return of customer-specific fabrications is impossible.

8. Delivery and packaging, transfer of risk

The delivery date is non-binding; although stated to the best of our knowledge. It is subject to us receiving correct, defect-free and complete deliveries. The stated delivery dates relate to completion in the factory, starting on the day the order is accepted by us. Delivery is EXW (ex-works) in accordance with Incoterms 2010. Therefore, the costs are borne by the customer. The risk is transferred to the customer when the goods are passed to the person, company or facility nominated to execute the shipment. This applies also for partial deliveries, or if we have assumed responsibility for delivery and installation. The risk shall be transferred to the customer even in the case of delayed acceptance.

In the absence of specific shipping instructions, we shall proceed as we deem fit and without any obligation to the cheapest or most expedient method. The customer agrees that the order can also be delivered in parts, insofar as this is reasonable for the customer. We shall charge a 5 EURO processing free for shipping to third parties that we supply on behalf of the customer.

The packaging complies with the packaging ordinance. Disposable packaging shall be charged at cost price. The packaging cannot be taken back.

9. Performance impediment and/or impossibility

If we are hindered in the fulfilment of our obligation due to the onset of unforeseeable circumstances, which we are unable to avoid despite reasonable effort in relation to the nature of the circumstances (e.g. operational interruption, delay in the delivery of important raw materials, defects in the delivery), the delivery time shall be extended by a reasonable period, insofar as the supply of goods or services is not rendered unreasonably difficult or impossible.

If we have to accept that these circumstances are not only temporary, we shall be entitled to withdraw from the contract either in whole or in part.

If the supply of goods or services becomes impossible, the customer shall not be obliged to furnish its own contractual service. Section 275 BGB applies mutatis mutandis. If, however, the customer is solely or predominantly responsible for the

circumstances that led to impossibility, it shall remain under an obligation to render the return service. The same applies if this circumstance occurs at a time when the customer is behind schedule with acceptance.

10. Samples/returns

Samples shall be provided only against payment. If samples or models are provided, a credit note shall be issued with the subsequent order if the order value is 125 EURO net or more. Goods can be returned only by agreement, although custom fabrications are excluded from such return.

In the case of returns for which we are not responsible (e.g. incorrect order), we shall charge a processing fee of 10%, the minimum value, however, being 7.50 EURO.

11 Retention of title

The goods shall remain our property unless full payment of all claims and/or until the cheques provided for this purpose are honoured. The itemisation of claims in an ongoing invoice, as well as balancing the account and the recognition thereof does not affect the retention of title. The customer is entitled to sell on the retained goods during the ordinary course of business. However, the customer is not permitted to pledge the goods or transfer them by way of security. It shall assign its claim ensuing from the selling on of the retained goods to us in advance. The customer shall be entitled to collect the claim to the extent that it has fulfilled its obligations towards us. At our request, the customer shall be obliged to state third-party debtors and we shall be entitled to report this and the assignment.

12. Property rights

We reserve property rights and copyrights to all contractual documents such as drafts, drawings, calculations and cost estimates. Such documents must not be reproduced or disclosed to third parties without our consent. Any rights to patents, utility models etc. reside solely with us, insofar as such patents have not yet been filed. Our products are allowed to be replicated only with our written consent.

If objects are fabricated according to drawings or samples, the customer shall warrant that any third party property rights are not infringed by manufacture or delivery. If a third party forbids manufacture and delivery on account of property rights, we shall be entitled to stop manufacture and delivery immediately. The customer shall be obliged to reimburse us with all costs incurred and indemnify us from third party compensation claims. Compensation claims by the customer are impossible.

13. Warranty

If the customer agrees with us a particular quality of the goods, we shall base this agreement on our technical delivery specifications. If we have to deliver according to customer drawings, specifications, samples etc., the customer shall assume the risk for suitability for the intended purpose. If, after the contract is concluded, the scope of goods or services is changed at the customer's request and this impairs the quality or suitability of the goods, claims for defects on the part of the customer shall be ruled out, insofar as such impairments are caused by the customer's requests for change. The time at which the risk is transferred is decisive for the contractual state of the goods. Wear and tear of wearing parts caused by ordinary use does not constitute a defect. Claims for defects are ruled out in the following cases in particular: Unsuitable or improper use, incorrect installation and/or commissioning by the customer or third party, normal wear and tear, incorrect or negligent handling - in particular excessive use -, unsuitable equipment, replacement materials, chemical, electrochemical or electrical influences, unless such defects are caused by ourselves.

If the goods contain a defects, we shall provide, following a reasonable period of grace set by the customer, either a replacement or a repair as we deem fit. If such subsequent performance fails, the customer shall be entitled to either reduce the purchase price or withdraw from the contract. Any further warranty claims are ruled out. In case of negligible deviations from the agreed quality, no claims for defects shall be recognised.

The discovery of defects must be communicated to us immediately in writing. In the case of recognisable defects, however, within 10 days of acceptance, in the case of non-recognisable defects immediately after they become evident. The warranty is 12 months, starting with delivery of the goods ex-works.

14. Liability

With the exception of harm to life, body or health on account of a breach of duty by ourselves, our liability shall be limited to intent or gross negligence.

15. Place of fulfilment, place or jurisdiction and governing law

The place of fulfilment for all obligations ensuing from this contractual relationship is D-70734 Fellbach.

The place of jurisdiction for all legal disputes ensuing from the contractual relationship is the court responsible for the headquarters of Andreas Maier GmbH & Co. KG.

All disputes ensuing from the contract or regarding the validity thereof shall be finally decided by a court of arbitration in accordance with the Court of Arbitration Ordinance of the German Committee for Arbitration Court Procedures or the Conciliation and Arbitration Arrangement of the International Chamber of Commerce, recourse to ordinary courts of law being excluded. The legal dunning process, however, remains permissible.

German law shall govern (BGB and HGB). The applicability of the UN Convention on Contracts for the International Sale of Goods (CISG) is ruled out.

16. Severability clause

If individual provisions become legally invalid, the remaining provisions shall not be affected. The legally invalid provision shall be replaced by regulations that most closely reflect the economic purpose of the contract with reasonable consideration for the mutual interests. The publication of these Terms of Sale, Delivery and Payment renders all previous versions invalid. This does not apply for any contracts concluded prior to announcement.

HAND TOOLS CATALOGUE 2023

Request additional catalogues from www.amf.de







ZERO-POINT-SYSTEMS

HYDRAULIC CLAMPING SYSTEMS

VACUUM CLAMPING SYSTEMS







MAGNETIC CLAMPING SYSTEMS

WIRELESS SENSORING SYSTEMS

TOGGLE CLAMPS







SINGLE AND MULTIPLE CLAMPING SYSTEMS

STANDARD CLAMPING SYSTEMS

MARKING AND CLEANING TOOLS



ANDREAS MAIER GmbH & Co. KG

Waiblinger Straße 116 · D-70734 Fellbach

Phone: +49 711 5766-0 Fax: +49 711 575725 E-mail: amf@amf.de Web: www.amf.de

Order no. 189282 · € 2,40