

Quick coupling "flat-face"

No. 6370ZSK

Quick coupling "flat-face" G1/8

Max. operating pressure 420 bar.

Order no.	Nominal bore [NW]	Nominal flow	SW [mm]	Weight [g]
558043	4	3	17	38
558044	4	3	19	72

Application:

Since the clamping modules after blow-off of the opening pressure are mechanically locked, the hose is then uncoupled by means of the quick couplings. The advantage of this is that there are no interfering lines.

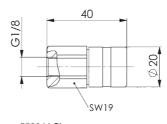
Note:

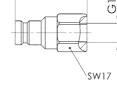
Flat-sealing quick coupling with internal thread G1/8.

Adapters from internal to external thread are not supplied as standard and must be ordered separately.

G1/8 to G1/8: order no. 558045 G1/8 to G1/4: order no. 558050







558044 Sleeve

558043 Connector

No. 6370ZSK

Quick coupling "flat-face" G1/4

Zinc-plated.

Max. operating pressure 300 bar.

Order no.	Nominal bore [NW]	Nominal flow [l/min]	SW [mm]	Weight
427856	6	12	22	100
427872	6	12	22	170

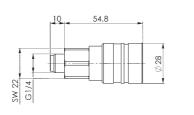
Application:

Since the clamping modules after blow-off of the opening pressure are mechanically locked, the hose is then uncoupled by means of the quick couplings. The advantage of this is that there are no interfering lines.

Note:

Flat-sealing quick coupling with G1/4 internal thread. For G1/4 external thread a threaded stud is enclosed.





427872 Sleeve

427856 Connector

